

# **Central Pollution Control Board**

Air Quality Status for Delhi & NCR Dated – November 30, 2023

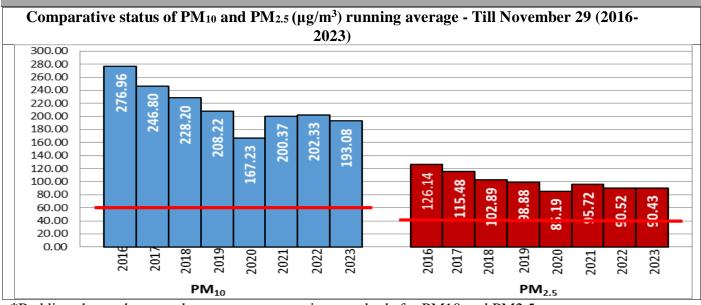


## **Current Air Quality Status:**

<ul> <li>Air Quality Index (AQI) (Average of past 24 hours at 4 PM) in comparison with last two years</li> </ul>									
	2023			2022			2021(Covid-Year)		
	Air Quality	AQI Value	Prominent Pollutant	Air Quality	AQI Value	Prominent Pollutant	Air Quality	AQI Value	Prominent Pollutant
Delhi	Very Poor	398	PM2.5	Very Poor	365↓	PM <sub>10</sub> , PM <sub>2.5</sub>	Very Poor	328↓	PM2.5
Faridabad	Very Poor	393	PM2.5, PM10	Very Poor	333	PM2.5	Very Poor	331	PM10, PM2.5
Ghaziabad	Very Poor	340↑	PM2.5	Very Poor	352↑	PM10	Poor	287↓	PM2.5
Greater Noida	Very Poor	3521	PM2.5, PM10	Severe	404↓	PM <sub>10</sub> , PM <sub>2.5</sub>	Poor	254↓	PM2.5
Gurugram	Very Poor	316	PM2.5	Very Poor	333↑	PM2.5	Poor	332↓	PM2.5
Noida	Very Poor	358↑	PM2.5	Very Poor	326↓	PM2.5	Poor	291↓	PM <sub>10</sub> , PM <sub>2.5</sub>

<sup>\*</sup>Data available for 38(2023), 36(2022), 30(2021) stations in Delhi today. #  $\uparrow$ ,  $\downarrow$  arrows indicate a decrease/increase as compared to the value on the previous day.

#### Comparative status of AQI - Delhi from 01 January to 30 November 2016-2023 Year Category No. of days Good (0-50) Satisfactory (51-100) Moderate (101-200) Poor (201-300) Very Poor (301-) **Severe (>401)**



<sup>\*</sup>Red line shows the annual average concentration standards for PM10 and PM2.5.

■ <b>Daily Average of Particulates in Delhi</b> (24 hourly average value; from 06:00am of 29.11.23 to							
06:00 am of 30.11.23)							
Date $\downarrow$ / parameter $\rightarrow$ PM <sub>2.5</sub> (µg/m <sup>3</sup> ) PM <sub>10</sub> (µg/m <sup>3</sup> )							
29- November -2023 208↑ 329↑							

Hotspots for	Today:		*Details given below		
Delhi Wazirpur, Mundka, Punjabi Bagh, Jahangirpuri, Bawana		Ghaziabad	Loni, Vasundhara		
Faridabad	New Industrial Town	Greater Noida	Knowledge Park -V		
Gurugram	Vikas Sadan, Sector-51, NISE Gwal Pahari	Noida	Sector – 62, Sector - 116		

■ Forecast by IITM (Delhi):							
	Dec 01, 2023	Dec 02, 2023	Dec 03, 2023				
AQI Category	Very Poor	Very Poor	Very Poor				

### Wind Forecast for Delhi:

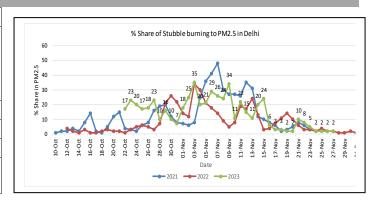
		nd speed Face) in km/h	Wind speed (at 900 m) in km/h	Wind Direction		
	As per IMD (range)	As per windy.com (at 16:00 hrs.)	As per windy.com (at 16:00hrs)	As per IMD	As per windy.com at 900m	
Dec 01. 2023	08-10	07	08	NE/N	N	
Dec 02. 2023	04-08	09	08	N/NW	N	
Dec 03. 2023	06-08	08	10	N/NW	NW	

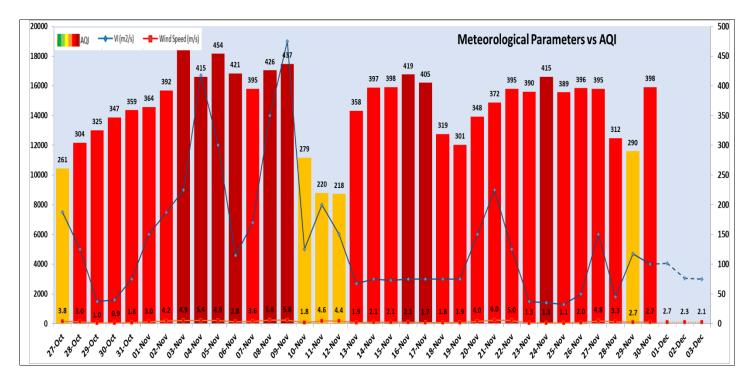
### ■ IMD Alert for Tomorrow (01.12.2023):

The air quality is likely to remain in Very Poor category from 01.12.2023 to 03.12.2023. The predominant surface wind is likely to be coming from Northeast/North directions with wind speed 08-10 kmph, partly cloudy sky and possibility of drizzle on 01.12.2023. Ventilation index is likely to be 4050 m<sup>2</sup>/s.

# **Active Fire Events (AFEs):**

11001/0 1110 1 (111 11)							
	F	Punjab	Haryana				
	Nos.	Total	Nos.	Total			
Date	on	since	on	since			
	the	September	the	September			
	day	15	day	15			
29.11.2023	18	36650	11	2296			
29.11.2022	8	49907	5	3647			
29.11.2021	8	71299	14	6969			





Delhi Temperature in (°C)						
Date	Minimum	Maximum				
27-11-2023	13.4	26.4				
28-11-2023	14.2	24.2				
29-11-2023	11.5	22.0				
30-11-2023	12.6	25.5				

■ Hotspots for Today								
City	Station Name		Air Quality	Prominent Pollutant				
	Wazirpur, Delhi - DPCC	456	Severe	PM <sub>2.5</sub>				
	Mundka, Delhi - DPCC		Severe	$PM_{2.5}$				
Delhi	Punjabi Bagh, Delhi - DPCC	446	Severe	PM <sub>2.5</sub>				
	Jahangirpuri, Delhi - DPCC		Severe	PM <sub>2.5</sub>				
	Bawana, Delhi - DPCC	438	Severe	PM <sub>2.5</sub>				
Faridabad	New Industrial Town, Faridabad - HSPCB		Severe	$PM_{10}$				
	Vikas Sadan, Gurugram - HSPCB	327	Very Poor	PM <sub>2.5</sub>				
Gurugram	Sector-51, Gurugram - HSPCB	325	Very Poor	PM <sub>2.5</sub>				
	NISE Gwal Pahari, Gurugram - IMD	323	Very Poor	$PM_{2.5}$				
Ghaziabad	Loni, Ghaziabad - UPPCB	393	Very Poor	$PM_{2.5}$				
	Vasundhara, Ghaziabad - UPPCB	357	Very Poor	$PM_{2.5}$				
Greater Noida	Knowledge Park - V, Greater Noida - UPPCB	377	Very Poor	$PM_{10}$				
Noida	Sector - 62, Noida - IMD	377	Very Poor	PM <sub>2.5</sub>				
Noiua	Sector-116, Noida - UPPCB	360	Very Poor	$PM_{2.5}$				