

Central Pollution Control Board

Air Quality Status for Delhi &NCR Dated – February 27, 2024

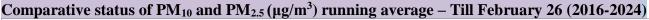


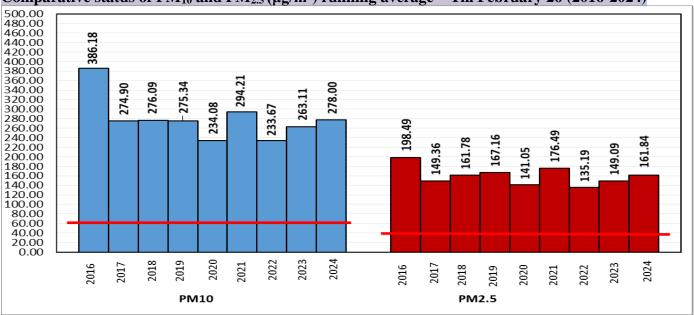
Current Air Quality Status:

 Air Quality Index (AQI) (Average of past 24 hours at 4 PM) in comparison with last two years 										
		202	4		2023	3	2022			
	Air Quality	AQI Value	Prominent Pollutant	Air Quality	AQI Value	Prominent Pollutant	Air Quality	AQI Value	Prominent Pollutant	
Delhi	Moderate	159↓	PM10, PM2.5	Poor	260 ↓	PM2.5	Satisfactory	92↓	PM10, PM2.5	
Faridabad	Poor	213	PM ₁₀ , PM _{2.5}	Very Poor	308 ↓	PM2.5	Moderate	112	PM10, O3	
Ghaziabad	Moderate	122↓	PM ₁₀	Poor	230 ↓	PM _{2.5} , PM ₁₀	Moderate	129	PM10, PM2.5, O3	
Greater Noida	Poor	213	PM10	Poor	280 ↓	PM10	Satisfactory	96 ↑	PM10, PM2.5	
Gurugram	Moderate	157↑	CO, PM2.5	Poor	252 ↓	PM2.5	Moderate	115↓	PM10, PM2.5	
Noida	Moderate	157↑	PM10	Poor	203 ↓	PM2.5, PM10	Satisfactory	64 ↓	PM10	

^{*}Data available for 36(2024), 36(2023), 33(2022) stations in Delhi today. $^{\#}\uparrow, \downarrow$ arrows indicate a decrease/increase as compared to the value on the previous day.

Comparative status of AQI - Delhi from 01 January to 27 February 2016-2024																			
	Year	2016	2017	2018	2019	2020	2021	2022	2023	2024	6	7	20	9	0	1	2	3	4
Category	No. of days	58	58	58	58	58	58	58	58	58	2016	2017	2018	2019	2020	2021	2022	2023	2024
Good (0-50)		0	0	0	0	0	0	0	0	0									
Satisfactory (51–100)	0	0	0	1	1	0	3	0	0	1	4	6	11	8	4	14	12	13
Moderate (10)	1–200)	1	4	6	10	7	4	11	12	13									
Poor (201–300	0)	15	30	28	19	33	18	26	23	11									
Very Poor (30	1-400)	36	24	21	21	15	30	17	20	31	57	54	52	47	50	54	44	46	45
Severe (>401)		6	0	3	7	2	6	1	3	3									





*Red line shows the annual average concentration standards for PM10 and PM2.5.

 Daily Average of Particulates in Delhi (24 hourly average value; from 06:00am of 26.02.24 to 									
06:00 am of 27.02.24)									
Date ↓ / parameter →	$PM_{2.5} (\mu g/m^3)$	PM ₁₀ (μg/m ³)							
26- February -2024	81	200↑							

Hotspots for	Today:	*Details given below		
Delhi	Jahangirpuri, Shadipur, NSIT Dwarka, Anand Vihar, Dwarka-Sector 8	Ghaziabad	Indirapuram, Loni	
Faridabad	New Industrial Town, Sector 11	Greater Noida	Knowledge Park - III	
Gurugram	Sector-51, Teri Gram	Noida	Sector-1	

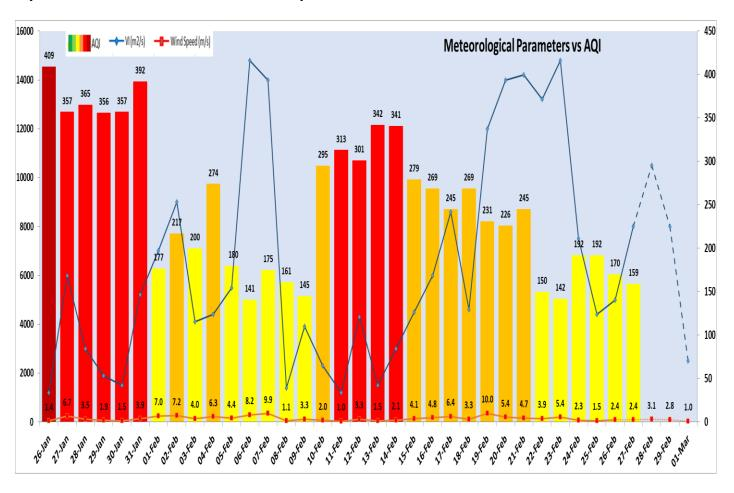
■ Forecast by IITM(Delhi):								
	Feb 28, 2024	Feb 29, 2024	Mar 01, 2024					
AQI Category	Moderate	Moderate	Moderate					

Wind Forecast for Delhi:

		nd speed face) in km/h	Wind speed (at 900 m) in km/h	Wir	nd Direction
	As per IMD (range) As perwindy.com (at 16:00 hrs.)		As per windy.com (at 16:00hrs)	As per IMD	As per windy.com at 900m
Feb 28. 2024	08 TO 16	13	29	NW	NW
Feb 29. 2024	06 TO 14	10	23	NW	NW
Mar 01. 2024			12	S/SE	SE

■ IMD Alert for Tomorrow (28.02.2024):

The air quality is likely to be in Moderate category from 28.02.2024 to 01.03.2024. The predominant surface wind is likely to be coming from Northwest directions in Delhi with wind speed 08-16 kmph and mainly clear sky on 28.02.2024. Ventilation index is likely to be 10500 m 2/s.



Delhi Temperature in (°C)							
Date	Minimum	Maximum					
24-02-2024	8.7	24.4					
25-02-2024	8.3	24.6					
26-02-2024	9.9	27.0					
27-02-2024	12.3	25.0					

 Hotspots for Today 								
City	Station Name	AQI value	Air Quality	Prominent Pollutant				
	Jahangirpuri, Delhi - DPCC	241	Poor	PM_{10}				
	Shadipur, Delhi - CPCB	214	Poor	PM ₁₀				
Delhi	NSIT Dwarka, Delhi - CPCB	212	Poor	PM _{2.5}				
	Anand Vihar, Delhi - DPCC	207	Poor	PM_{10}				
	Dwarka-Sector 8, Delhi - DPCC	200	Moderate	PM_{10}				
Faridabad	New Industrial Town, Faridabad - HSPCB	234	Poor	PM _{2.5}				
Tariuabau	Sector 11, Faridabad - HSPCB	237	Poor	PM_{10}				
Gurugram	Sector-51, Gurugram - HSPCB	171	Moderate	$PM_{2.5}$				
Gurugrain	Teri Gram, Gurugram - HSPCB	198	Moderate	$PM_{2.5}$				
Ghaziabad	Indirapuram, Ghaziabad - UPPCB	145	Moderate	PM_{10}				
	Loni, Ghaziabad - UPPCB	126	Moderate	PM_{10}				
Greater Noida	Knowledge Park - III, Greater Noida - UPPCB	217	Poor	PM_{10}				
Noida	Sector-1, Noida - UPPCB	170	Moderate	PM_{10}				