Central Pollution Control Board

Air Quality Status for Delhi & NCR Dated – November 26, 2023



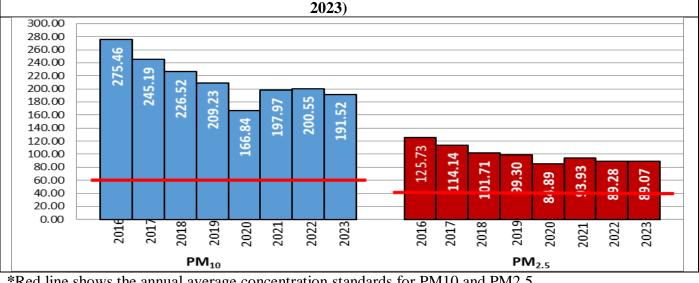
Current Air Quality Status:

| Air Quality Index (AQI) (Average of past 24 hours at 4 PM) in comparison with last two years | | | | | | | | | |
|--|-------------|--------------|------------------------|-------------|-----------|------------------------|-------------------|-----------|--------------------------------------|
| | 2023 | | | 2022 | | | 2021(Covid- Year) | | |
| | Air Quality | AQI Value | Prominent Pollutant | Air Quality | AQI Value | Prominent Pollutant | Air Quality | AQI Value | Prominent Pollutant |
| Delhi | Very Poor | 396 | PM2.5 | Very Poor | 336 | PM2.5 | Severe | 406 | PM ₁₀ , PM _{2.5} |
| Faridabad | Very Poor | 370↓ | PM2.5, PM10 | Poor | 294 | PM2.5 | Severe | 423 | PM10, PM2.5 |
| Ghaziabad | Very Poor | 346 | PM2.5 | Poor | 284 | PM10 | Very Poor | 378 | PM2.5 |
| Greater Noida | Very Poor | 382 | PM2.5 | Very Poor | 329 | PM10, PM2.5 | Very Poor | 386 | PM2.5 |
| Gurugram | Poor | 289 | PM2.5 | Poor | 283 | PM2.5 | Very Poor | 379 | PM2.5 |
| Noida | Very Poor | 356↓ | PM2.5 | Poor | 286 | PM2.5 | Very Poor | 394 | PM10, PM2.5 |

*Data available for 38(2023), 36(2022), 36(2021) stations in Delhi today. # \uparrow , arrows indicate a decrease/increase as compared to the value on the previous day.

Comparative status of AQI - Delhi from 01 January to 26 November 2016-2023 Year Category No. of days Good (0-50) Satisfactory (51-100) Moderate (101– 200) Poor (201-300) Very Poor (301-) Severe (>401)

Comparative status of PM₁₀ and PM_{2.5} (µg/m³) running average - Till November 25 (2016-



*Red line shows the annual average concentration standards for PM10 and PM2.5.

| • Daily Average of Particulates in Delhi (24 hourly average value; from 06:00am of 25.11.23 to | | | | | | | |
|--|-----------------------|------|--|--|--|--|--|
| 06:00 am of 26.11.23) | 06:00 am of 26.11.23) | | | | | | |
| Date \downarrow / parameter \rightarrow PM _{2.5} (µg/m ³) PM ₁₀ (µg/m ³) | | | | | | | |
| 25- November -2023 | 249↓ | 412↓ | | | | | |

| Hotspots for | Today: | *Details given below | | |
|--------------|---|----------------------|-------------------|--|
| Delhi | Wazirpur, Jahangirpuri, Vivek Vihar, Ashok Vihar, Punjabi Bagh | Ghaziabad | Loni, Vasundhara | |
| Faridabad | Sector 30, Sector- 16A, New Industrial Town | Greater Noida | Knowledge Park -V | |
| Gurugram | Sector-51, Teri Gram | Noida | Sector - 116 | |

| - Forecast by ITTM (Demi): | | | | | | | |
|----------------------------|--------------|--------------|--------------|--|--|--|--|
| | Nov 27, 2023 | Nov 28, 2023 | Nov 29, 2023 | | | | |
| AQI Category | Very Poor | Very Poor | Very Poor | | | | |

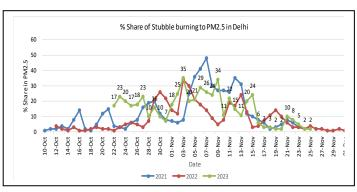
• Wind Forecast for Delhi:

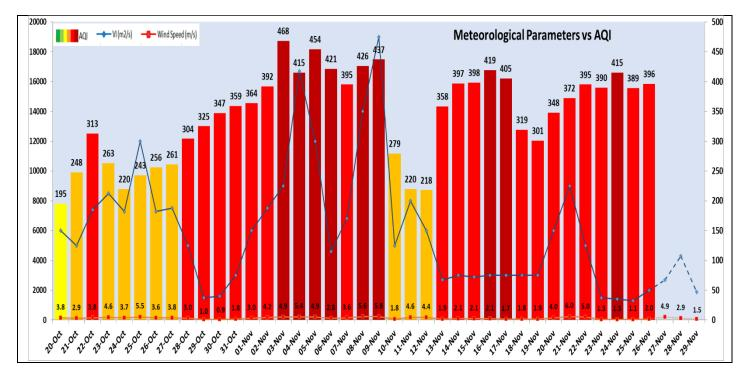
| | | nd speed face) in km/h | Wind speed (at 900 m) in km/h | Wind Direction | | |
|--------------|-----------------------|-------------------------------------|-----------------------------------|----------------|-----------------------------|--|
| | As per IMD (range) | As per windy.com (at 16:00 hrs.) | As per windy.com (at 16:00hrs) | As per IMD | As per windy.com at 900m | |
| Nov 27. 2023 | 04 to 16 | 08 | 37 | NE | SE | |
| Nov 28. 2023 | 04 to 08 | 09 | 23 | Ν | Е | |
| Nov 29. 2023 | upto 04 | 02 | 14 | NE | Е | |

• IMD Alert for Tomorrow (27.11.2023):

The air quality is likely to be remain in Very Poor category from 27.11.2023 to 29.11.2023. The predominant surface wind is likely to be coming from Northeast direction with wind speed 04-16 kmph, partly cloudy sky and very light rain/drizzle at a few places on 27.11.2023. Ventilation index is likely to be 2700 m²/s.

| | Events F | Punjab | Haryana | | | | |
|--|-------------|-----------|---------|-----------|--|--|--|
| | Nos. | Total | Nos. | Total | | | |
| Date | on | since | on | since | | | |
| | the | September | the | September | | | |
| | day | 15 | day | 15 | | | |
| 25.11.2023 | 37 | 36551 | 4 | 2282 | | | |
| 25.11.2022 | 44 | 49854 | 28 | 3609 | | | |
| 25.11.2021 | 31 | 71246 | 41 | 6870 | | | |
| *As per IITM, the impact of stubble burning is ~2% | | | | | | | |





| Delhi Temperature in (°C) | | | | | | |
|---------------------------|---------|---------|--|--|--|--|
| Date | Minimum | Maximum | | | | |
| 23-11-2023 | 9.2 | 25.7 | | | | |
| 24-11-2023 | 9.4 | 26.7 | | | | |
| 25-11-2023 | 10.2 | 27.0 | | | | |
| 26-11-2023 | 10.4 | 25.9 | | | | |

| Hotspots for Today | | | | | | | |
|--------------------|---|--------------|----------------|------------------------|--|--|--|
| City | Station Name | AQI value | Air Quality | Prominent Pollutant | | | |
| | Wazirpur, Delhi - DPCC | 464 | Severe | PM ₁₀ | | | |
| | Jahangirpuri, Delhi - DPCC | 457 | Severe | PM _{2.5} | | | |
| Delhi | Vivek Vihar, Delhi - DPCC | 455 | Severe | PM _{2.5} | | | |
| | Ashok Vihar, Delhi - DPCC | 446 | Severe | PM _{2.5} | | | |
| | Punjabi Bagh, Delhi - DPCC | 444 | Severe | PM _{2.5} | | | |
| | Sector 30, Faridabad - HSPCB | 408 | Severe | PM _{2.5} | | | |
| Faridabad | Sector- 16A, Faridabad - HSPCB | 378 | Very Poor | PM _{2.5} | | | |
| | New Industrial Town, Faridabad - HSPCB | 372 | Very Poor | PM ₁₀ | | | |
| Gurugrom | Sector-51, Gurugram - HSPCB | 318 | Very Poor | PM _{2.5} | | | |
| Gurugram | Teri Gram, Gurugram - HSPCB | 315 | Very Poor | PM _{2.5} | | | |
| Ghaziabad | Loni, Ghaziabad - UPPCB | 404 | Severe | PM _{2.5} | | | |
| Ullaziabau | Vasundhara, Ghaziabad - UPPCB | 366 | Very Poor | PM _{2.5} | | | |
| Greater Noida | Knowledge Park - V, Greater Noida - UPPCB | | Very Poor | PM _{2.5} | | | |
| Noida | Sector-116, Noida - UPPCB | 371 | Very Poor | PM _{2.5} | | | |