

# **Central Pollution Control Board**

Air Quality Status for Delhi & NCR Dated - September 23, 2023



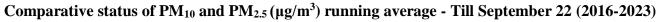
## **Current Air Quality Status:**

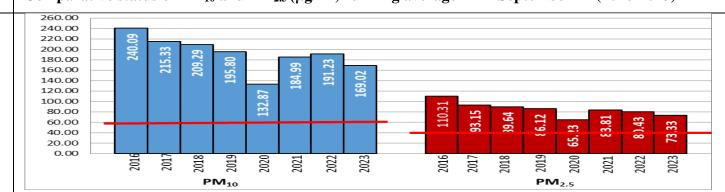
| Air Quality Index (AQI) (Average of past 24 hours at 4 PM) |              |           |                                      |  |  |  |  |
|--|--------------|-----------|--------------------------------------|--|--|--|--|
|  | Air Quality  | AQI Value | <b>Prominent Pollutant</b>           |  |  |  |  |
| Delhi  | Moderate     | 110 🕇     | PM <sub>10</sub> , PM <sub>2.5</sub> |  |  |  |  |
| Faridabad  | Moderate     | 117 🕇     | PM <sub>10</sub> , PM <sub>2.5</sub> |  |  |  |  |
| Ghaziabad  | Satisfactory | 92 ↓      | PM <sub>2.5</sub> , PM <sub>10</sub> |  |  |  |  |
| Greater Noida  | Moderate     | 124 ↓     | $PM_{10}$                            |  |  |  |  |
| Gurugram   | Moderate     | 193 ↑     | PM <sub>2.5</sub>                    |  |  |  |  |
| Noida  | Satisfactory | 84 ↓      | PM <sub>10</sub>                     |  |  |  |  |

<sup>\*</sup>Data available for 34 stations in Delhi today.  $^{\#}\uparrow$ ,  $\downarrow$  arrows indicate a decrease/increase as compared to the value on the previous day.

# Comparative status of AQI - Delhi from 01 January to 23 September 2016-2023

|                   | comparative status of fig. Denn from of surfacily to 20 September 2010 2020 |      |      |      |      |      |      |      |      |      |      |      |      |      |      |     |      |
|-------------------|---|------|------|------|------|------|------|------|------|------|------|------|------|------|------|-----|------|
|                   | Year  | 2016 | 2017 | 2018 | 2019 | 2020 | 2021 | 2022 | 2023 | 6    | 7    | 8    | 9    | 0    | 1    | 2   | 3    |
| Category          | No.<br>of<br>days   | 255  | 266  | 266  | 266  | 267  | 266  | 266  | 266  | 2010 | 2017 | 2018 | 5019 | 2020 | 2021 | 202 | 2023 |
| Good (0-50        | ))  | 0    | 2    | 0    | 2    | 4    | 0    | 1    | 1    |      |      |      |      |      |      |     |      |
| Satisfactor 100)  | y (51–  | 24   | 44   | 50   | 48   | 96   | 64   | 58   | 59   | 100  | 141  | 144  | 158  | 211  | 167  | 139 | 186  |
| Moderate (200)    | (101–   | 76   | 95   | 94   | 108  | 111  | 103  | 80   | 126  |      |      |      |      |      |      |     |      |
| Poor (201–        | 300)  | 95   | 89   | 87   | 74   | 39   | 60   | 105  | 56   |      |      |      |      |      |      |     |      |
| Very Poor<br>400) | (301–   | 54   | 36   | 29   | 27   | 15   | 33   | 21   | 21   | 155  | 125  | 122  | 108  | 56   | 99   | 127 | 80   |
| Severe (>40       | 01)   | 6    | 0    | 6    | 7    | 2    | 6    | 1    | 3    |      |      |      |      |      |      |     |      |





| • ] | Daily Average of Particulates in Delhi |                        |                       |  |  |  |  |
|-----|--|------------------------|-----------------------|--|--|--|--|
|     | Date ↓ / parameter →                   | $PM_{2.5} (\mu g/m^3)$ | $PM_{10} (\mu g/m^3)$ |  |  |  |  |
|     | 22-September-2023                      | 55                     | 119                   |  |  |  |  |

| Hotspots for | Today:  | *Details given below |                   |  |
|--------------|---|----------------------|-------------------|--|
| Delhi        | Mundka, New Moti Bagh, NSIT<br>Dwarka, Bawana, Wazirpur | Ghaziabad            | Loni              |  |
| Faridabad    | New Industrial Town, Sector 30,<br>Sector 11            | Greater Noida        | Knowledge Park -V |  |
| Gurugram     | Sector-51   | Noida                | Sector – 125      |  |

#### Wind Forecast for Delhi:

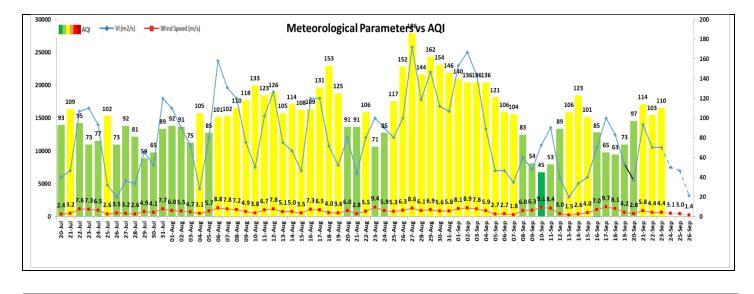
|              | Wind speed (at surface) in km/h |                                  | Wind speed (at 900 m) in km/h  | Win        | d Direction              |
|--------------|---------------------------------|----------------------------------|--------------------------------|------------|--------------------------|
|              | As per IMD (range)              | As per windy.com (at 16:00 hrs.) | As per windy.com (at 16:00hrs) | As per IMD | As per windy.com at 900m |
| Sep 24, 2023 | 08-12                           | 02                               | 16                             | ENE/N      | W                        |
| Sep 25, 2023 | 08-12                           | 06                               | 12                             | NNW/E      | NW                       |
| Sep 26, 2023 | 08                              | 07                               | 16                             | Е          | NW                       |

### ■ IMD Alert for Tomorrow (24.09.2023):

The air quality is likely to remain in Moderate category from 24.09.2023 to 26.09.2023. The predominant surface wind is likely to be coming from EastNortheasterly/North directions in Delhi with wind speed 08-12 kmph, partly cloudy sky and possibility of very light rain/ thundershowers on 24.09.2023. Ventilation index is likely to be  $7500 \text{ m}^2/\text{s}$ .

#### **Active Fire Events (AFEs):**

|    |          | Pan             | ijab         | Haryana         |              |  |  |
|----|----------|-----------------|--------------|-----------------|--------------|--|--|
|    | Date     | Nos. on the day | Total since  | Nos. on the day | Total since  |  |  |
|    |          |                 | September 15 |                 | September 15 |  |  |
| 22 | .09.2023 | 0               | 07           | 02              | 09           |  |  |
| 22 | .09.2022 | 30              | 136          | 0               | 01           |  |  |



| <ul> <li>Hotspots for Today</li> </ul> |   |              |              |                        |  |  |  |
|--|---|--------------|--------------|------------------------|--|--|--|
| City                                   | Station Name                              | AQI<br>value | Air Quality  | Prominent<br>Pollutant |  |  |  |
|  | Mundka, Delhi - DPCC                      | 194          | Moderate     | $PM_{10}$              |  |  |  |
|  | New Moti Bagh, Delhi - MHUA               | 188          | Moderate     | $PM_{2.5}$             |  |  |  |
| Delhi                                  | NSIT Dwarka, Delhi - CPCB                 | 167          | Moderate     | $PM_{2.5}$             |  |  |  |
|  | Bawana, Delhi - DPCC                      | 145          | Moderate     | $PM_{10}$              |  |  |  |
|  | Wazirpur, Delhi - DPCC                    | 132          | Moderate     | $PM_{10}$              |  |  |  |
|  | New Industrial Town, Faridabad - HSPCB    | 136          | Moderate     | $PM_{10}$              |  |  |  |
| Faridabad                              | Sector 30, Faridabad - HSPCB              | 134          | Moderate     | $PM_{10}$              |  |  |  |
|  | Sector 11, Faridabad - HSPCB              | 133          | Moderate     | $PM_{10}$              |  |  |  |
| Guruaram                               | Sector-51, Gurugram - HSPCB               | 209          | Poor         | $PM_{2.5}$             |  |  |  |
| Gurugram                               | Teri Gram, Gurugram - HSPCB               | 207          | Poor         | $PM_{2.5}$             |  |  |  |
| Ghaziabad                              | Loni, Ghaziabad - UPPCB                   | 123          | Moderate     | $PM_{2.5}$             |  |  |  |
| Greater Noida                          | Knowledge Park - V, Greater Noida - UPPCB | 161          | Moderate     | $PM_{10}$              |  |  |  |
| Noida                                  | Sector - 125, Noida - UPPCB               | 99           | Satisfactory | $PM_{10}$              |  |  |  |