

# **Central Pollution Control Board**

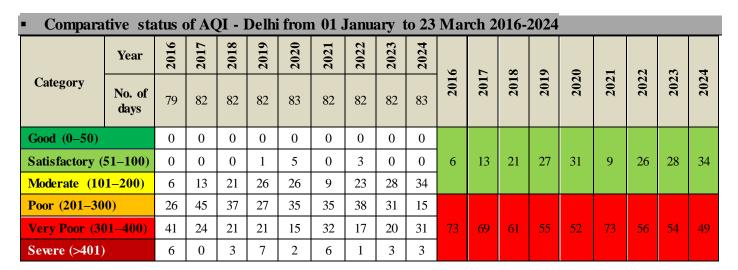
## Air Quality Status for Delhi &NCR Dated – March 23, 2024

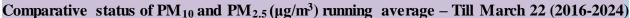


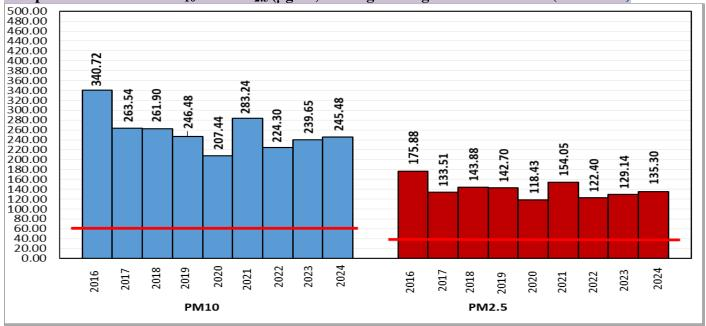
#### **Current Air Quality Status:**

<ul> <li>Air Quality Index (AQI) (Average of past 24 hours at 4 PM) in comparison with last two years</li> </ul>									
	2024			2023			2022		
	Air Quality	AQI Value	Prominent Pollutant	Air Quality	AQI Value	Prominent Pollutant	Air Quality	AQI Value	Prominent Pollutant
Delhi	Poor	2321	PM10, PM2.5	Moderate	151↓	O <sub>3</sub> , PM <sub>2.5</sub>	Poor	206	PM <sub>10</sub> , PM <sub>2.5</sub>
Faridabad	Poor	275	PM2.5	Moderate	165	PM2.5	Poor	218	PM2.5
Ghaziabad	Moderate	185	PM <sub>10</sub> , PM <sub>2.5</sub>	Moderate	144	PM <sub>10</sub> , PM <sub>2.5</sub>	Poor	236	PM <sub>10</sub>
Greater Noida	Poor	2781	PM10	Moderate	140	PM10	Moderate	179	PM10
Gurugram	Poor	259	PM <sub>10</sub> , PM <sub>2.5</sub>	Moderate	116	PM <sub>10</sub> , PM <sub>2.5</sub>	Moderate	192	PM2.5
Noida	Moderate	1981	PM <sub>10</sub>	Moderate	135	O <sub>3</sub> , PM <sub>10</sub>	Moderate	172	PM <sub>10</sub> , PM <sub>2.5</sub>

<sup>\*</sup>Data available for 36(2024), 36(2023), 37(2022) stations in Delhi today. #  $\uparrow$ ,  $\downarrow$  arrows indicate a decrease/increase as compared to the value on the previous day.







\*Red line shows the annual average concentration standards for PM10 and PM2.5.

<ul> <li>Daily Average of Particulates in</li> </ul>	n Delhi (24 hourly average va	lue; from 06:00am of 22.03.24 to				
06:00 am of 23.03.24)						
Date ↓ / parameter →	$PM_{2.5} (\mu g/m^3)$	$PM_{10} (\mu g/m^3)$				
22- March -2024	102↑	236↑				

Hotspots for	Today:	*Details given below		
Delhi	Shadipur, Chandni Chowk, Mundka, NSIT Dwarka, ITO	Ghaziabad	Indirapuram, Sanjay Nagar, Loni	
Faridabad	New Industrial Town, Sector- 11	Greater Noida	Knowledge Park - III	
Gurugram	Teri Gram, Sector-51	Noida	Sector-116	

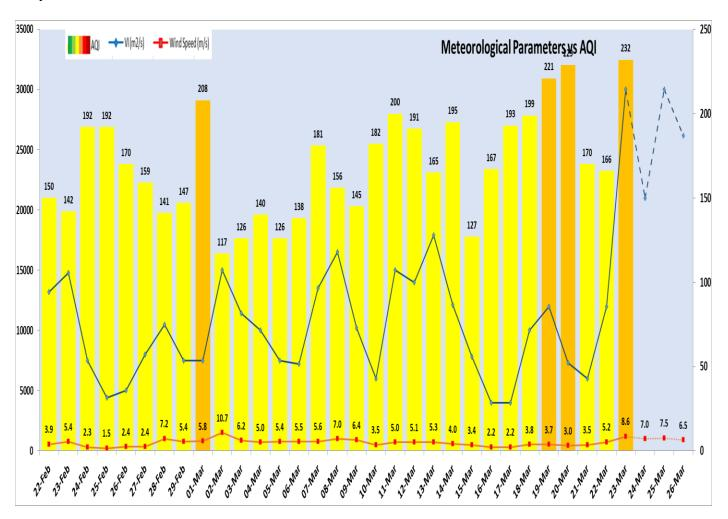
■ Forecast by IITM(Delhi):							
Mar 24, 2024	Mar 25, 2024	Mar 26, 2024					
AQI Category Moderate	Moderate	Moderate					

#### Wind Forecast for Delhi:

		nd speed Face) in km/h	Wind speed (at 900 m) in km/h	Wind Direction		
	As per IMD (range)	As perwindy.com (at 16:00 hrs.)	As per windy.com (at 16:00hrs)	As per IMD	As per windy.com at 900m	
Mar 24. 2024	08-20	24	50	VAR	N	
Mar 25. 2024	06-22	14	26	WNW/NW	NW	
Mar 26. 2024	06-12	09	19	VAR	NW	

### ■ IMD Alert for Tomorrow (24.03.2024):

The air quality is likely to be in Moderate category from 24.03.2024 to 26.03.2024. The predominant surface wind is likely to be coming from Variable directions in Delhi with wind speed 08-20 kmph and generally cloudy sky with possibility of drizzle at one or two places towards night on 24.03.2024. Ventilation index is likely to be  $21000 \text{ m}^2/\text{s}$ .



Delhi Temperature in (°C)						
Date	Minimum	Maximum				
20-03-2024	13.7	31.3				
21-03-2024	16.4	33.6				
22-03-2024	18.0	30.1				
23-03-2024	16.2	32.6				

■ Hotspots for Today						
City	Station Name		Air Quality	Prominent Pollutant		
	Shadipur, Delhi - CPCB	310	Very Poor	PM <sub>2.5</sub>		
	Chandni Chowk, Delhi - IITM	307	Very Poor	PM <sub>2.5</sub>		
Delhi	Mundka, Delhi - DPCC	305	Very Poor	PM <sub>10</sub>		
	NSIT Dwarka, Delhi - CPCB	301	Very Poor	PM <sub>2.5</sub>		
	ITO, Delhi - CPCB	288	Poor	PM <sub>2.5</sub>		
Faridabad	New Industrial Town, Faridabad - HSPCB	332	Very Poor	PM <sub>2.5</sub>		
Tandabad	Sector 11, Faridabad - HSPCB	276	Poor	PM <sub>2.5</sub>		
Gurugram	Teri Gram, Gurugram - HSPCB	302	Very Poor	$PM_{10}$		
	Sector-51, Gurugram - HSPCB	277	Poor	PM <sub>2.5</sub>		
Ghaziabad	Indirapuram, Ghaziabad - UPPCB	211	Poor	$PM_{10}$		
	Sanjay Nagar, Ghaziabad - UPPCB	194	Moderate	PM <sub>2.5</sub>		
	Loni, Ghaziabad - UPPCB	188	Moderate	PM <sub>2.5</sub>		
Greater Noida	Knowledge Park - III, Greater Noida - UPPCB	279	Poor	$PM_{10}$		
Noida	Sector-116, Noida - UPPCB	219	Poor	$PM_{10}$		