

Central Pollution Control Board

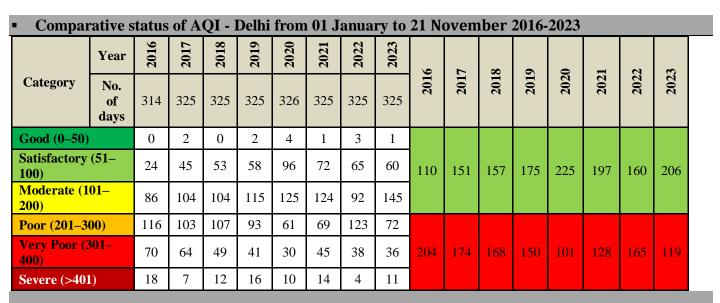
Air Quality Status for Delhi & NCR Dated – November 21, 2023

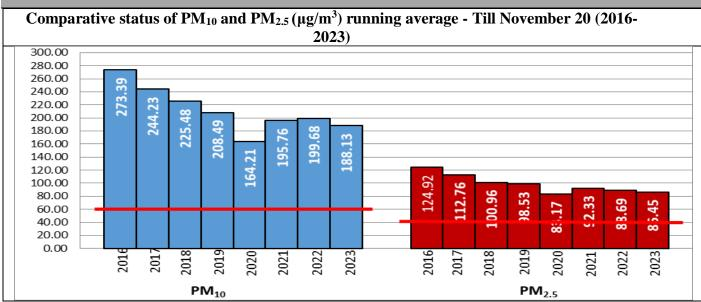


Current Air Quality Status:

 Air Quality Index (AQI) (Average of past 24 hours at 4 PM) in comparison with last two years 									
	2023			2022			2021(Covid- Year)		
	Air Quality	AQI Value	Prominent Pollutant	Air Quality	AQI Value	Prominent Pollutant	Air Quality	AQI Value	Prominent Pollutant
Delhi	Very Poor	372↑	PM2.5	Very Poor	310 ↓	PM2.5	Very Poor	349↓	PM ₁₀ , PM _{2.5}
Faridabad	Very Poor	322↓	PM2.5	Poor	264 🕇	PM2.5	Very Poor	377↓	PM ₁₀ , PM _{2.5}
Ghaziabad	Very Poor	346	PM2.5	Poor	244 🕇	PM2.5	Very Poor	319↓	PM2.5
Greater Noida	Very Poor	304↓	PM2.5	Poor	275 ↓	PM2.5	Poor	298↓	PM2.5
Gurugram	Very Poor	331↑	PM2.5	Poor	276 ↓	PM2.5	Very Poor	364↑	PM2.5
Noida	Very Poor	330↓	PM2.5	Poor	256 🕇	PM2.5	Very Poor	322↓	PM ₁₀ , PM _{2.5}

^{*}Data available for 36(2023), $\overline{36(2022)}$, 36(2021) stations in Delhi today. # \uparrow , \downarrow arrows indicate a decrease/increase as compared to the value on the previous day.





^{*}Red line shows the annual average concentration standards for PM10 and PM2.5.

Daily Average of Particulates in Delhi						
Date ↓ / parameter →	$PM_{2.5} (\mu g/m^3)$	$PM_{10} (\mu g/m^3)$				
20- November -2023	207 ↑	335 ↑				

Hotspots for	Today:	*Details given below		
Delhi	Bawana, Mundka, Punjabi Bagh, Jahangirpuri, Nehru Nagar	Ghaziabad	Loni, Sanjay Nagar	
Faridabad	Sector- 16A, New Industrial Town, Sector 11	Greater Noida	Knowledge Park -V	
Gurugram	Teri Gram, Sector-51	Noida	Sector-62	

■ Forecast by IITM (Delhi):							
	Nov 22, 2023	Nov 23, 2023	Nov 24, 2023				
AQI Category	Very Poor	Very Poor	Very Poor				

Wind Forecast for Delhi:

		nd speed Face) in km/h	Wind speed (at 900 m) in km/h	Wind Direction		
	As per IMD (range)	As per windy.com (at 16:00 hrs.)	As per windy.com (at 16:00hrs)	As per IMD	As per windy.com at 900m	
Nov 22. 2023	04	08	23	NW	NW	
Nov 23. 2023	04	06	07	NW/E	SE	
Nov 24. 2023	04	08	07	NE/E	NW	

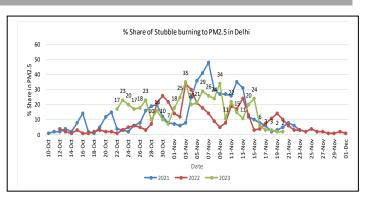
■ IMD Alert for Tomorrow (22.11.2023):

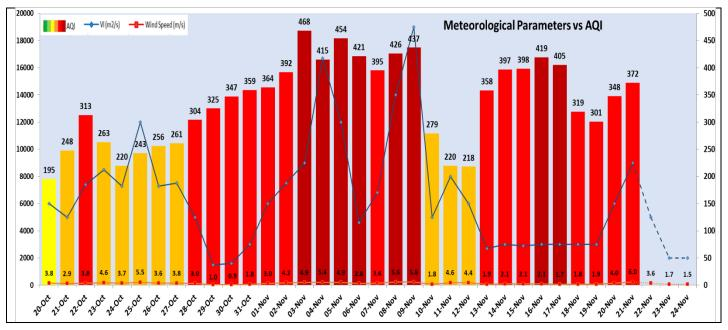
The air quality is likely to remain in the Very Poor category from 22.11.2023 to 24.11.2023. The predominant surface wind is likely to be coming from Northwest directions with wind speed up to 04 kmph during daytime and calm during evening/night, mainly clear sky and shallow fog in the morning on 22.11.2023. Ventilation index is likely to be $5000 \text{ m}^2/\text{s}$.

Active Fire Events (AFEs):

11001 (0 1 110 2 (01105 (111 25))							
	F	Punjab	Haryana				
	Nos.	Total	Nos.	Total			
Date	on	since on sin		since			
	the	September	the	September			
	day	15	day	15			
20.11.2023	634	35093	38	2123			
20.11.2022	368	49283	32	3491			
20.11.2021	283	70856	127	6464			

^{*}As per IITM, the impact of stubble burning is ~2%





Delhi Temperature in (°C)						
Date	Minimum	Maximum				
18-11-2023	12.8	28.2				
19-11-2023	12.2	28.7				
20-11-2023	12.0	27.2				
21-11-2023	11.5	27.1				

■ Hotspots for Today							
City	Station Name	AQI value	Air Quality	Prominent Pollutant			
	Bawana, Delhi - DPCC	428	Severe	PM _{2.5}			
	Mundka, Delhi - DPCC	417	Severe	$PM_{2.5}$			
Delhi	Punjabi Bagh, Delhi - DPCC	407	Severe	PM _{2.5}			
	Jahangirpuri, Delhi - DPCC		Severe	PM _{2.5}			
	Nehru Nagar, Delhi - DPCC	401	Severe	PM _{2.5}			
	Sector- 16A, Faridabad - HSPCB	347	Very Poor	PM _{2.5}			
Faridabad	New Industrial Town, Faridabad - HSPCB		Very Poor	PM _{2.5}			
	Sector 11, Faridabad - HSPCB	322	Very Poor	$PM_{2.5}$			
Gurugram	Teri Gram, Gurugram - HSPCB	358	Very Poor	PM _{2.5}			
Gurugram	Sector-51, Gurugram - HSPCB	332	Very Poor	PM _{2.5}			
Ghaziabad	Loni, Ghaziabad - UPPCB		Very Poor	$PM_{2.5}$			
Gliaziauau	Sanjay Nagar, Ghaziabad - UPPCB	347	Very Poor	$PM_{2.5}$			
Greater Noida	Knowledge Park - V, Greater Noida - UPPCB		Very Poor	$PM_{2.5}$			
Noida	Sector - 62, Noida - IMD	342	Very Poor	PM _{2.5}			