

Central Pollution Control Board

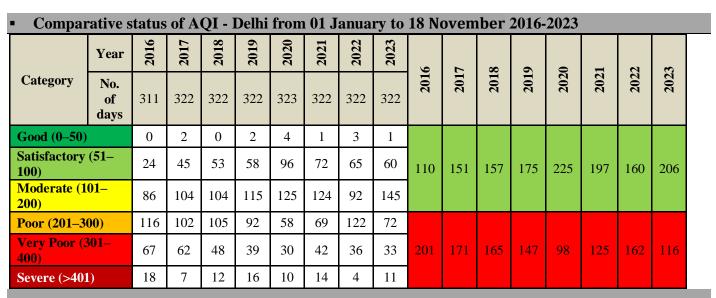
Air Quality Status for Delhi & NCR Dated – November 18, 2023

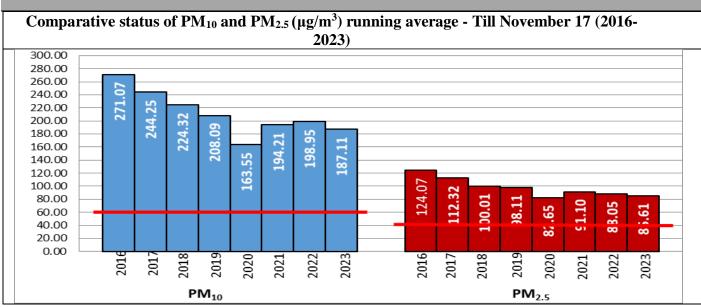


Current Air Quality Status:

 Air Quality Index (AQI) (Average of past 24 hours at 4 PM) in comparison with last two years 									
	2023			2022			2021(Covid- Year)		
	Air Quality	AQI Value	Prominent Pollutant	Air Quality	AQI Value	Prominent Pollutant	Air Quality	AQI Value	Prominent Pollutant
Delhi	Very Poor	319↓	PM2.5	Poor	289↑	PM2.5	Very Poor	347↓	PM ₁₀ , PM _{2.5}
Faridabad	Very Poor	309↓	PM ₁₀ , PM _{2.5}	Poor	2581	PM2.5	Very Poor	349↓	PM ₁₀ , PM _{2.5}
Ghaziabad	Poor	276	PM2.5, PM10	Poor	232	PM2.5	Very Poor	360↓	PM ₁₀ , PM _{2.5}
Greater Noida	Poor	228↓	PM2.5	Poor	228	PM10, PM2.5	Very Poor	360↓	PM ₁₀ , PM _{2.5}
Gurugram	Very Poor	322↓	PM2.5	Poor	264	PM2.5	Very Poor	323↓	PM2.5
Noida	Poor	265↓	PM2.5	Poor	223	PM2.5	Very Poor	336↓	PM ₁₀ , PM _{2.5}

^{*}Data available for 35(2023), 35(2022), 37(2021) stations in \overline{Delhi} today. # \uparrow , \downarrow arrows indicate a decrease/increase as compared to the value on the previous day.





^{*}Red line shows the annual average concentration standards for PM10 and PM2.5.

Daily Average of Particulates in Delhi						
Date ↓ / parameter →	$PM_{2.5} (\mu g/m^3)$	$PM_{10} (\mu g/m^3)$				
17- November -2023	204 ↓	339 ↓				

Hotspots for Today:			*Details given below		
Delhi	Nehru Nagar, Mundka, Bawana, Jahangirpuri, New Moti Bagh	Ghaziabad	Loni, Indirapuram,		
Faridabad	Sector- 16A, New Industrial Town	Greater Noida	Knowledge Park -V		
Gurugram	Sector-51	Noida	Sector - 125, Sector-1, Sector-116		

■ Forecast by IITM (Delhi):							
	Nov 19, 2023	Nov 20, 2023	Nov 21, 2023				
AOI Category	Very Poor	Very Poor	Very Poor				

Wind Forecast for Delhi:

		nd speed face) in km/h	Wind speed (at 900 m) in km/h	Wir	nd Direction
	As per IMD (range) As per windy.com (at 16:00 hrs.)		As per windy.com (at 16:00hrs)	As per IMD As per windy.co	
Nov 19. 2023	04	0	04	SE	SE
Nov 20. 2023	04-08	07	18	NW	W
Nov 21. 2023	06-12	09	25	NW	NW

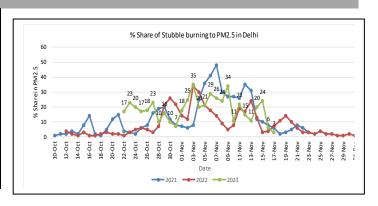
■ IMD Alert for Tomorrow (19.11.2023):

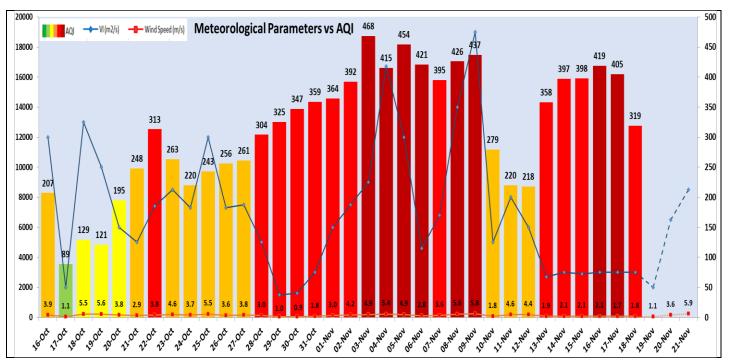
The air quality is likely to remain in the Very Poor category from 19.11.2023 to 21.11.2023. The predominant surface wind is likely to be coming from Southeast direction with wind speed up to 04 kmph but remain calm during morning and evening/night hours, clear sky and shallow fog in the morning on 19.11.2023. Ventilation index is likely to be $2000 \text{ m}^2/\text{s}$.

Active Fire Events (AFEs):

	F	Punjab	Haryana		
	Nos.	Total	Nos.	Total	
Date	on	since	on	since	
	the	September	the	September	
	day	15	day	15	
17.11.2023	1150	33082	45	2031	
17.11.2022	966	47788	39	3272	
17.11.2021	523	69445	101	6094	
ALA TITTA	r .1 '	111	1 .	. 20/	

^{*}As per IITM, the impact of stubble burning is ~3%↓





Delhi Temperature in (°C)						
Date	Minimum	Maximum				
15-11-2023	10.9	25.9				
16-11-2023	11.3	27.4				
17-11-2023	12.0	27.5				
18-11-2023	12.8	28.2				

 Hotspots for Today 							
City	City Station Name		Air Quality	Prominent Pollutant			
	Nehru Nagar, Delhi - DPCC	374	Very Poor	PM _{2.5}			
	Mundka, Delhi - DPCC	371	Very Poor	$PM_{2.5}$			
Delhi	Bawana, Delhi - DPCC	368	Very Poor	PM _{2.5}			
	Jahangirpuri, Delhi - DPCC		Very Poor	$PM_{2.5}$			
	New Moti Bagh, Delhi - MHUA	357	Very Poor	PM _{2.5}			
Faridabad	New Industrial Town, Faridabad - HSPCB	382	Very Poor	PM_{10}			
Taridabad	Sector- 16A, Faridabad - HSPCB	313	Very Poor	$PM_{2.5}$			
Gurugram	Sector-51, Gurugram - HSPCB		Very Poor	PM _{2.5}			
Ghaziabad	Loni, Ghaziabad - UPPCB	301	Very Poor	PM _{2.5}			
Gliaziauau	Indirapuram, Ghaziabad - UPPCB	290	Poor	PM_{10}			
Greater Noida	reater Noida Knowledge Park - V, Greater Noida - UPPCB		Poor	PM _{2.5}			
	Sector - 125, Noida - UPPCB	268	Poor	PM _{2.5}			
Noida	Sector-1, Noida - UPPCB	267	Poor	PM _{2.5}			
	Sector-116, Noida - UPPCB	266	Poor	PM _{2.5}			