

Central Pollution Control Board

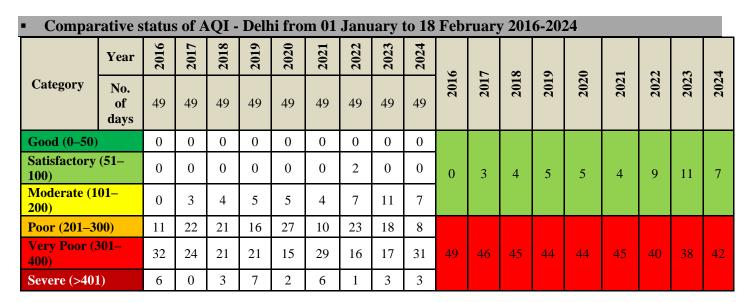
Air Quality Status for Delhi &NCR Dated – February 18, 2024

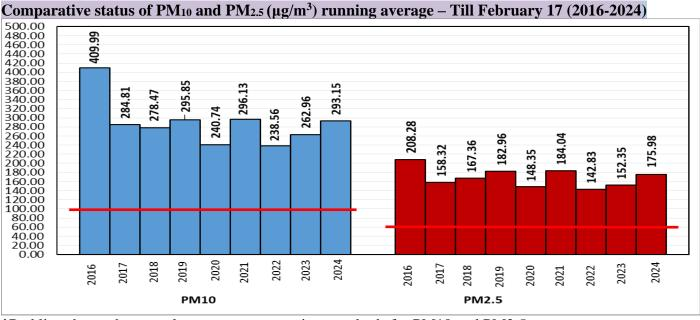


Current Air Quality Status:

 Air Quality Index (AQI) (Average of past 24 hours at 4 PM) in comparison with last two years 									
	2024			2023			2022		
	Air Quality	AQI Value	Prominent Pollutant	Air Quality	AQI Value	Prominent Pollutant	Air Quality	AQI Value	Prominent Pollutant
Delhi	Poor	269	PM10	Very Poor	371	PM2.5	Poor	252	PM ₁₀
Faridabad	Poor	2981	PM2.5	Poor	299↓	PM ₁₀ , PM _{2.5}	Poor	2781	PM ₁₀ , PM _{2.5}
Ghaziabad	Poor	2591	PM ₁₀ , PM _{2.5}	Very Poor	327↓	PM10	Very Poor	304↑	PM ₁₀ , PM _{2.5}
Greater Noida	Poor	267	PM ₁₀ , PM _{2.5}	Very Poor	324↓	PM2.5	Poor	244	PM ₁₀
Gurugram	Poor	221↓	PM ₁₀ , PM _{2.5}	Very Poor	352↑	PM2.5	Poor	267↓	PM ₁₀ , PM _{2.5}
Noida	Poor	262	PM ₁₀ , PM _{2.5}	Very Poor	336↓	PM2.5	Poor	237	PM ₁₀ , PM _{2.5}

^{*}Data available for 35(2024), 39(2023), 38(2022) stations in Delhi today. $^{\#}\uparrow$, \downarrow arrows indicate a decrease/increase as compared to the value on the previous day.





*Red line shows the annual average concentration standards for PM10 and PM2.5.

 Daily Average of Particulates in Delhi (24 hourly average value; from 06:00am of 17.02.24 to 							
06:00 am of 18.02.24)							
Date ↓ / parameter →	$PM_{2.5} (\mu g/m^3)$	$PM_{10} \left(\mu g/m^3\right)$					
17- February -2024	129↑	272↑					

Hotspots for	Today:	*Details given below		
Delhi	Anand Vihar, Sonia Vihar, Mundka, Jahangirpuri, Rohini	Ghaziabad	Loni, Indirapuram	
Faridabad	New Industrial Town, Sector- 16A	Greater Noida	Knowledge Park - III	
Gurugram	Sector-51, Teri Gram	Noida	Sector-116, Sector-1, Sector - 125	

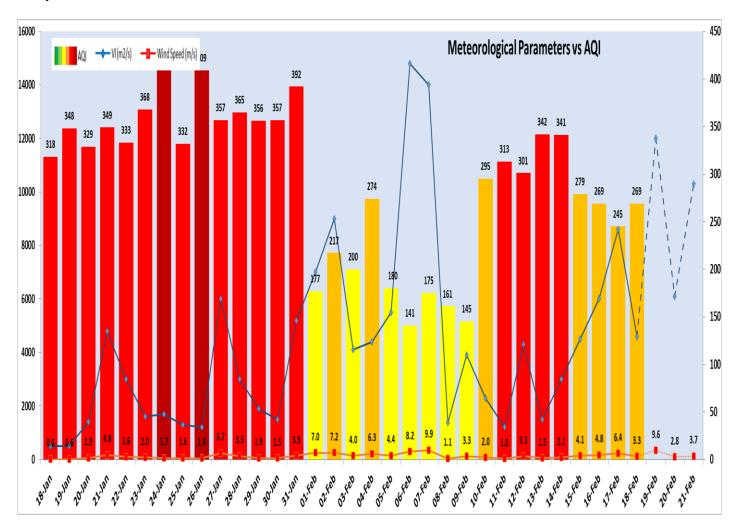
■ Forecast by IITM(Delhi):						
Feb 19, 2024	Feb 20, 2024	Feb 21, 2024				
AQI Category Poor	Moderate	Moderate				

Wind Forecast for Delhi:

	Wind speed (at surface) in km/h		Wind speed (at 900 m) in km/h	Wind Direction		
	As per IMD (range)	As perwindy.com (at 16:00 hrs.)	As per windy.com (at 16:00hrs)	As per IMD	As per windy.com at 900m	
Feb 19. 2024	12 TO 14	18	45	SE	S	
Feb 20. 2024	UPTO 06	05	11	SE	SE	
Feb 21. 2024	06 TO 10	11	16	SW/SE	W	

■ IMD Alert for Tomorrow (19.02.2024):

The air quality is likely to be in Poor category on 19.02.2024. The predominant surface wind is likely to be coming from Southeast directions in Delhi with wind speed 12-14 kmph, partly cloudy sky, light rain/thundershowers towards night and gusty winds (speed 30-40kmph) on 19.02.2024. Ventilation index is likely to be $12000 \text{ m}^2/\text{s}$.



Delhi Temperature in (°C)					
Date	Minimum	Maximum			
15-02-2024	8.8	25.0			
16-02-2024	7.3	26.0			
17-02-2024	7.4	27.2			
18-02-2024	8.6	26.5			

■ Hotspots for Today						
City	Station Name	AQI value	Air Quality	Prominent Pollutant		
	Anand Vihar, Delhi - DPCC	374	Very Poor	PM_{10}		
	Sonia Vihar, Delhi - DPCC	360	Very Poor	PM_{10}		
Delhi	Mundka, Delhi - DPCC	357	Very Poor	PM_{10}		
	Jahangirpuri, Delhi - DPCC	338	Very Poor	PM_{10}		
	Rohini, Delhi - DPCC	316	Very Poor	PM_{10}		
Faridabad	New Industrial Town, Faridabad - HSPCB	349	Very Poor	PM _{2.5}		
Taridabad	Sector- 16A, Faridabad - HSPCB	345	Very Poor	PM _{2.5}		
Guruaram	Sector-51, Gurugram - HSPCB	294	Poor	PM _{2.5}		
Gurugram	Teri Gram, Gurugram - HSPCB	225	Poor	PM_{10}		
Ghaziabad	Loni, Ghaziabad - UPPCB	316	Very Poor	PM_{10}		
	Indirapuram, Ghaziabad - UPPCB	262	Poor	PM_{10}		
Greater Noida	Knowledge Park - III, Greater Noida - UPPCB		Poor	PM_{10}		
Noida	Sector-116, Noida - UPPCB	281	Poor	$PM_{2.5}$		
	Sector-1, Noida - UPPCB	269	Poor	PM _{2.5}		
	Sector - 125, Noida - UPPCB	265	Poor	PM_{10}		