

## **Central Pollution Control Board**

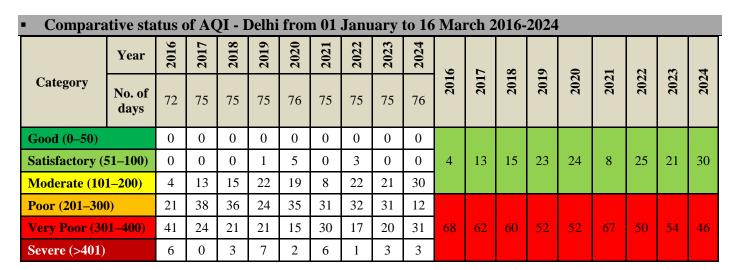
Air Quality Status for Delhi &NCR Dated – March 16, 2024



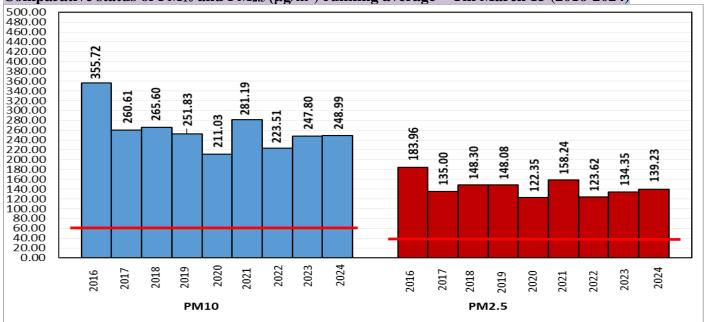
## **Current Air Quality Status:**

<ul> <li>Air Quality Index (AQI) (Average of past 24 hours at 4 PM) in comparison with last two years</li> </ul>									
	2024			2023			2022		
	Air Quality	AQI Value	Prominent Pollutant	Air Quality	AQI Value	Prominent Pollutant	Air Quality	AQI Value	Prominent Pollutant
Delhi	Moderate	167	PM <sub>10</sub> , PM <sub>2.5</sub> , O <sub>3</sub>	Poor	2591	PM2.5	Poor	218	PM <sub>10</sub> , PM <sub>2.5</sub>
Faridabad	Moderate	161↓	PM10, PM2.5	Poor	222↓	PM <sub>10</sub> , PM <sub>2.5</sub>	Moderate	170↓	PM2.5
Ghaziabad	Moderate	121	PM <sub>10</sub> , PM <sub>2.5</sub>	Poor	237	PM <sub>10</sub> , PM <sub>2.5</sub>	Poor	240↓	PM <sub>10</sub> , PM <sub>2.5</sub>
Greater Noida	Moderate	130	PM10	Poor	270	PM10	Poor	208↓	PM <sub>10</sub> , PM <sub>2.5</sub>
Gurugram	Moderate	155	PM <sub>10</sub> , PM <sub>2.5</sub> , CO	<b>Moderate</b>	176	PM2.5, O3	Poor	216↓	PM <sub>10</sub> , PM <sub>2.5</sub>
Noida	Moderate	1621	PM <sub>10</sub> , O <sub>3</sub>	Poor	247	PM <sub>10</sub> , PM <sub>2.5</sub>	Moderate	180↓	PM <sub>10</sub> , PM <sub>2.5</sub>

<sup>\*</sup>Data available for 36(2024), 34(2023), 38(2022) stations in Delhi today. #  $\uparrow$ ,  $\downarrow$  arrows indicate a decrease/increase as compared to the value on the previous day.



Comparative status of PM<sub>10</sub> and PM<sub>2.5</sub> (µg/m<sup>3</sup>) running average – Till March 15 (2016-2024)



\*Red line shows the annual average concentration standards for PM10 and PM2.5.

■ Daily Average of Particulates in Delhi (24 hourly average value; from 06:00am of 15.03.24 to					
06:00 am of 16.03.24)					
Date ↓ / parameter →	$PM_{2.5} (\mu g/m^3)$	$PM_{10} (\mu g/m^3)$			
15- March -2024	58↓	149↓			

Hotspots for Today:		*Details given below		
Delhi	R K Puram, Jahangirpuri, Mundka, Chandni Chowk, Bawana	Ghaziabad	Loni, Indirapuram	
Faridabad	New Industrial Town	Greater Noida	Knowledge Park - III	
Gurugram	Teri Gram	Noida	Sector-1	

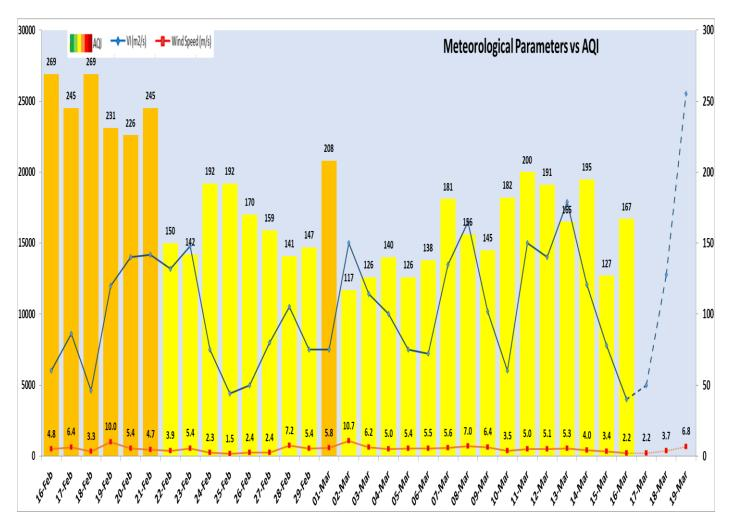
■ Forecast by IITM(Delhi):						
	Mar 17, 2024	Mar 18, 2024	Mar 19, 2024			
AQI Category	Poor	Moderate	Moderate			

## Wind Forecast for Delhi:

		nd speed Face) in km/h	Wind speed (at 900 m) in km/h	Wind Direction		
	As per IMD (range)	As perwindy.com (at 16:00 hrs.)	As per windy.com (at 16:00hrs)	As per IMD	As per windy.com at 900m	
Mar 17. 2024	05 TO 06	05	07	NW	NW	
Mar 18. 2024	06 TO 10	09	23	NW	NW	
Mar 19. 2024	04 TO 12	09	24	VAR	NW	

## ■ IMD Alert for Tomorrow (17.03.2024):

The air quality is likely to be in lower end of Poor category on 17.03.2024. The predominant surface wind is likely to be coming from Northwest directions in Delhi with wind speed 05-06 kmph and partly cloudy sky on 17.03.2024. Ventilation index is likely to be  $5000 \text{ m}^2/\text{s}$ .



Delhi Temperature in (°C)					
Date	Minimum	Maximum			
13-03-2024	13.0	30.9			
14-03-2024	14.6	31.4			
15-03-2024	13.9	30.4			
16-03-2024	10.1	28.7			

<ul> <li>Hotspots for Today</li> </ul>						
City	Station Name	AQI value	Air Quality	Prominent Pollutant		
	R K Puram, Delhi - DPCC	273	Poor	Ozone		
	Jahangirpuri, Delhi - DPCC	228	Poor	$PM_{2.5}$		
Delhi	Mundka, Delhi - DPCC	222	Poor	$PM_{10}$		
	Chandni Chowk, Delhi - IITM	214	Poor	$PM_{2.5}$		
	Bawana, Delhi - DPCC	213	Poor	$PM_{2.5}$		
Faridabad	New Industrial Town, Faridabad - HSPCB	211	Poor	PM <sub>2.5</sub>		
Gurugram	Teri Gram, Gurugram - HSPCB	218	Poor	$PM_{10}$		
Ghaziabad	Loni, Ghaziabad - UPPCB	135	Moderate	$PM_{10}$		
	Indirapuram, Ghaziabad - UPPCB	131	Moderate	$PM_{10}$		
Greater Noida	Knowledge Park - III, Greater Noida - UPPCB	146	Moderate	$PM_{10}$		
Noida	Sector-1, Noida - UPPCB	232	Poor	Ozone		