

Central Pollution Control Board

Air Quality Status for Delhi & NCR Dated - October 09, 2023



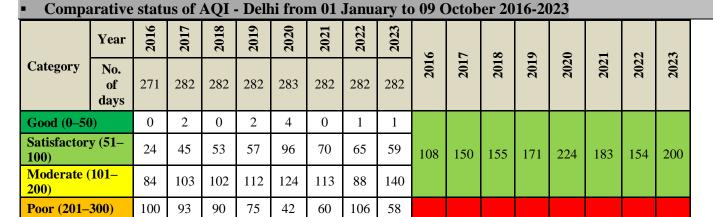
Current Air Quality Status:

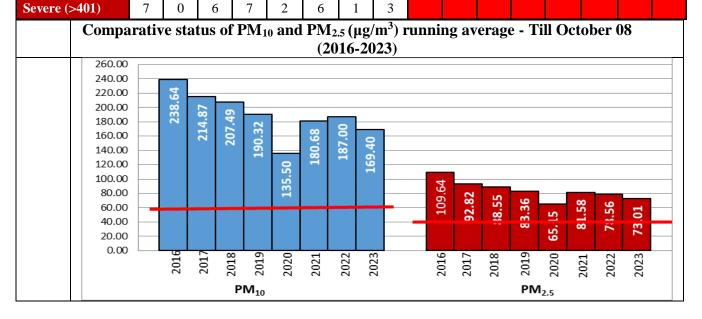
Very Poor (301–

)

| Air Quality Index (AQI) (Average of past 24 hours at 4 PM) | | | | | |
|--|--------------|-----------|--------------------------------------|--|--|
| | Air Quality | AQI Value | Prominent Pollutant | | |
| Delhi | Moderate | 175 ↑ | $PM_{2.5}, PM_{10}$ | | |
| Faridabad | Moderate | 186 ↑ | $PM_{2.5}$ | | |
| Ghaziabad | Moderate | 152 ↓ | PM ₁₀ | | |
| Greater Noida | Poor | 218 ↓ | PM_{10} | | |
| Gurugram | Satisfactory | 97 ↓ | PM ₁₀ , PM _{2.5} | | |
| Noida | Moderate | 146 ↓ | PM_{10} | | |

^{*}Data available for 32 stations in Delhi today. $^{\#}\uparrow$, \downarrow arrows indicate a decrease/increase as compared to the value on the previous day.





| Daily Average of Particulates in Delhi | | | | | |
|--|--|--|--|--|--|
| Date \downarrow / parameter \rightarrow PM _{2.5} (µg/m ³) PM ₁₀ (µg/m ³) | | | | | |
| 08- October -2023 70 183 | | | | | |

| Hotspots for Today: | | | *Details given below | |
|---------------------|---|---------------|----------------------------|--|
| Delhi | Shadipur, Mundka, Wazirpur, Anand Vihar, Vivek Vihar | Ghaziabad | Loni | |
| Faridabad | New Industrial Town, Sector 11 | Greater Noida | Knowledge Park -V | |
| Gurugram | NISE Gwal Pahari, Teri Gram | Noida | Sector – 125, Sector – 116 | |

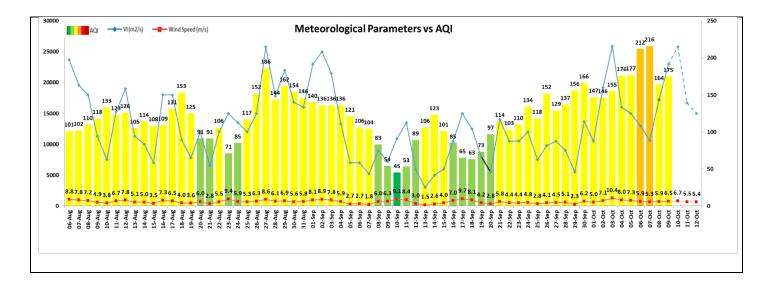
Wind Forecast for Delhi:

| | Wind speed | | Wind speed | Win | Wind Direction | |
|--------------|----------------------|------------------|--------------------|-------------|------------------|--|
| | (at surface) in km/h | | (at 900 m) in km/h | | | |
| | As per IMD | As per windy.com | As per windy.com | As per IMD | As per windy.com | |
| | (range) | (at 16:00 hrs.) | (at 16:00hrs) | As per hvid | at 900m | |
| Oct 10, 2023 | 08-14 | 04 | 21 | SW | W | |
| Oct 11, 2023 | 08-12 | 08 | 22 | VAR | NW | |
| Oct 12, 2023 | Up to 12 | 07 | 14 | NW/SE | W | |

■ IMD Alert for Tomorrow (10.10.2023):

The air quality is likely to be in the Moderate category from 09.10.2023 to 10.10.2023. The predominant surface wind is likely to be coming from Southwest directions in Delhi with wind speed 08-14 kmph, partly cloudy sky and possibility of drizzle on 10.10.2023. Ventilation index is likely to be 25800 m²/s.

| Active Fire Events (AFEs): | | | | | | |
|----------------------------|-----------------|--------------|-----------------|--------------|--|--|
| | Par | ıjab | Haryana | | | |
| Date | Nos. on the day | Total since | Nos. on the day | Total since | | |
| | | September 15 | | September 15 | | |
| 07.10.2023 | 92 | 969 | 55 | 277 | | |
| 07.10.2022 | 19 | 711 | 00 | 80 | | |



| Hotspots for | Today | | | |
|----------------------------------|---|--------------|----------------|------------------------|
| City | Station Name | AQI value | Air Quality | Prominent Pollutant |
| | Shadipur, Delhi - CPCB | 285 | Poor | PM _{2.5} |
| | Mundka, Delhi - DPCC | 244 | Poor | PM_{10} |
| Delhi | Wazirpur, Delhi - DPCC | 222 | Poor | PM_{10} |
| | Anand Vihar, Delhi - DPCC | 210 | Poor | PM_{10} |
| | Vivek Vihar, Delhi - DPCC | 202 | Poor | PM_{10} |
| F '11 1 | New Industrial Town, Faridabad - HSPCB | 304 | Very Poor | PM _{2.5} |
| Faridabad | Sector 11, Faridabad - HSPCB | 238 | Poor | PM _{2.5} |
| Guruaram | NISE Gwal Pahari, Gurugram - IMD | 116 | Moderate | PM_{10} |
| Gurugram | Teri Gram, Gurugram - HSPCB | 108 | Moderate | PM_{10} |
| Ghaziabad | Loni, Ghaziabad - UPPCB | 250 | Poor | PM_{10} |
| Greater Noida | Knowledge Park - V, Greater Noida - UPPCB | 247 | Poor | PM_{10} |
| Noida | Sector - 125, Noida - UPPCB | 159 | Moderate | PM_{10} |
| Noida | Sector-116, Noida - UPPCB | 146 | Moderate | PM _{2.5} |