

Central Pollution Control Board

Air Quality Status for Delhi &NCR Dated – May 08, 2024

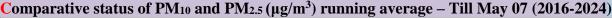


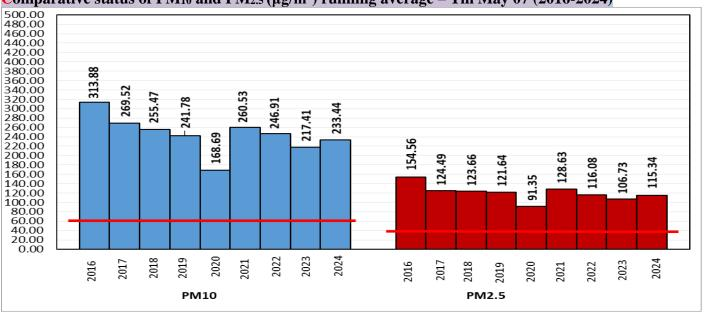
Current Air Quality Status:

 Air Quality Index (AQI) (Average of past 24 hours at 4 PM) in comparison with last two years 									
	2024			2023		2022			
	Air Quality	AQI Value	Prominent Pollutant	Air Quality	AQI Value	Prominent Pollutant	Air Quality	AQI Value	Prominent Pollutant
Delhi	Poor	225↓	$PM_{10}, PM_{2.5}$	Moderate	131 ↓	$O_3, PM_{2.5}$	Poor	205↓	PM _{2.5} , O ₃ , PM ₁₀
Faridabad	Poor	212↓	$PM_{10}, PM_{2.5}$	Moderate	122 ↓	PM _{2.5}	Poor	257	PM _{2.5} , PM ₁₀
Ghaziabad	Moderate	183↓	PM_{10}	Satisfactory	92 ↓	$PM_{2.5,}PM_{10}$	Poor	223↓	PM _{2.5} , PM ₁₀ , O ₃
Greater Noida	Poor	258↓	PM_{10}	Moderate	158 ↓	O_3	Poor	232	O_3 , PM_{10}
Gurugram	Moderate	189↓	PM_{10} , CO	Moderate	164 ↓	$PM_{2.5}$	Poor	253	PM _{2.5}
Noida	Poor	229↓	PM_{10}	Moderate	122 ↓	NO_2 , PM_{10}	Poor	216	O_3 , PM_{10}

^{*}Data available for 38(2024), 38(2023), 34(2022) stations in Delhi today. # \uparrow , \downarrow arrows indicate a decrease/increase as compared to the value on the previous day.

Comparative status of AQI - Delhi from 01 January to 08 May 2016-2024 Year Category No. of days Good (0-50) Satisfactory (51-) Moderate (101– 200) Poor (201-300) Very Poor (301-**Severe (>401)**





*Red line shows the annual average concentration standards for PM10 and PM2.5.

■ Daily Average of Particulates in Delhi (24 hourly average value; from 06:00am of 07.05.24 to 06:00					
am of 08.05.24)					
Date ↓ / parameter →	PM _{2.5} (μg/m ³)	$PM_{10} (\mu g/m^3)$			

uni or ooroe:= :/		
Date ↓ / parameter →	$PM_{2.5} (\mu g/m^3)$	$PM_{10} (\mu g/m^3)$
07- May -2024	129	329↑

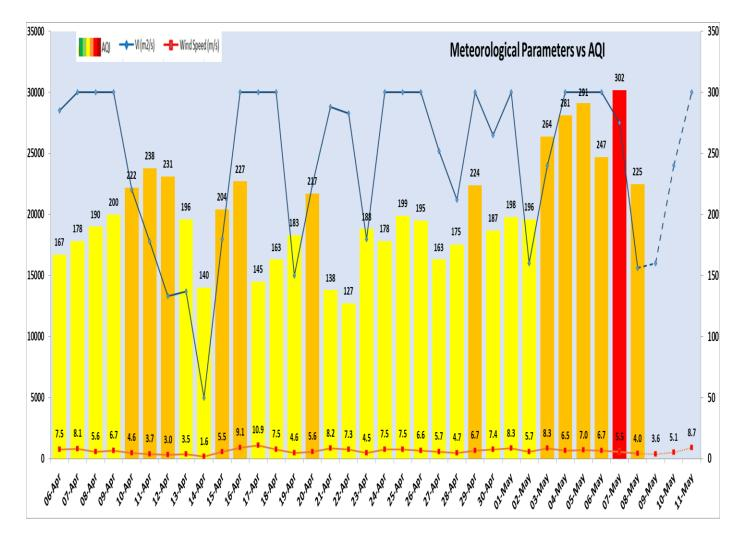
Hotspots for Today:		*Details given below		
Delhi	Narela, Chandni Chowk, Bawana, Shadipur, Patparganj	Ghaziabad	Indirapuram, Loni	
Faridabad	Sector 11, Sector 30	Greater Noida	Knowledge Park - V	
Gurugram	Teri Gram	Noida	Sector-116	

■ Forecast by IITM(Delhi):					
	May 09, 2024	May 10, 2024	May 11, 2024		
AQI Category	Poor	Poor	Poor		

Wind Forecast for Delhi: Wind speed Wind speed Wind Direction (at surface) in km/h (at 900 m) in km/h As per IMD | As perwindy.com As per windy.com As per windy.com As per IMD (at 16:00 hrs.) (at 16:00hrs) at 900m (range) NW May 09. 2024 15-20 10 13 SE May 10. 2024 20-15 16 21 SE N May 11. 2024 15-20 15 23 VAR N

■ IMD Alert for Tomorrow (09.05.2024):

The air quality is likely to be in Poor category from 09.05.2024 to 11.05.2024. The predominant surface wind is likely to be coming from Southeast directions in Delhi with wind speed 15-20 kmph, partly cloudy sky and strong surface winds (speed 20-30 kmph) during the day on 09.05.2024. Ventilation index is likely to be $16000 \text{ m}^2/\text{s}$.



Delhi Temperature in (°C)				
Minimum	Maximum			
22.7	40.3			
24.4	41.1			
24.2	40.7			
27.5	42.0			
	Minimum 22.7 24.4 24.2			

■ Hotspots for Today					
City	Station Name		Air Quality	Prominent Pollutant	
	Narela, Delhi - DPCC	311	Very Poor	PM ₁₀	
	Chandni Chowk, Delhi - IITM	298	Poor	PM _{2.5}	
Delhi	Bawana, Delhi - DPCC	292	Poor	PM_{10}	
	Shadipur, Delhi - CPCB	286	Poor	PM _{2.5}	
	Patparganj, Delhi - DPCC	283	Poor	PM_{10}	
Faridabad	Sector 11, Faridabad - HSPCB	233	Poor	PM_{10}	
ranuabau	Sector 30, Faridabad - HSPCB	282	Poor	PM _{2.5}	
Gurugram	Teri Gram, Gurugram - HSPCB		Poor	PM_{10}	
Ghaziabad	Indirapuram, Ghaziabad - UPPCB	241	Poor	PM_{10}	
	Loni, Ghaziabad - UPPCB	198	Moderate	PM_{10}	
Greater Noida	a Knowledge Park - V, Greater Noida - UPPCB		Poor	PM_{10}	
Noida	Sector-116, Noida - UPPCB		Poor	PM ₁₀	