Central Pollution Control Board

Air Quality Status for Delhi & NCR Dated - October 06, 2023



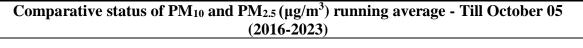
Current Air Quality Status:

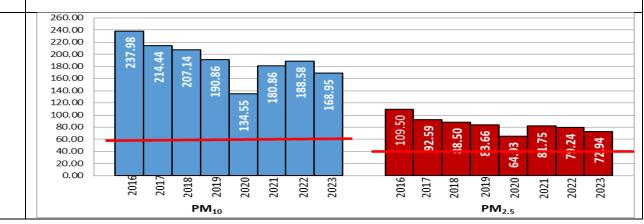
| Air Quality Index (AQI) (Average of past 24 hours at 4 PM) | | | | | | | |
|--|-------------|---------------------|-------------------|--|--|--|--|
| | Air Quality | Prominent Pollutant | | | | | |
| Delhi | Poor | 212 1 | PM _{2.5} | | | | |
| Faridabad | Poor | 205 🕇 | PM _{2.5} | | | | |
| Ghaziabad | Poor | 214 1 | PM ₁₀ | | | | |
| Greater Noida | Poor | 252 1 | PM_{10} | | | | |
| Gurugram | Poor | 253 1 | PM _{2.5} | | | | |
| Noida | Poor | 210 1 | PM ₁₀ | | | | |

*Data available for 32 stations in Delhi today. $^{\#}\uparrow$, \downarrow arrows indicate a decrease/increase as compared to the value on the previous day.

Comparative status of AQI - Delhi from 01 January to 06 October 2016-2023

| Comparative status of AQ1 - Denn from 01 Sandary to 00 October 2010-2025 | | | | | | | | | | | | | | | | | |
|--|-------------------|------|------|------|------|------|------|------|------|------|------|------|------|------|------|------|------|
| Category | Year | 2016 | 2017 | 2018 | 2019 | 2020 | 2021 | 2022 | 2023 | 6 | 2010 | 2018 | 2019 | 2020 | 2021 | 2022 | 2023 |
| | No. of days | 268 | 279 | 279 | 279 | 280 | 279 | 279 | 279 | 2016 | | | | | | | |
| Good (0-50) | | 0 | 2 | 0 | 2 | 4 | 0 | 1 | 1 | | | | | | | | |
| Satisfactory 100) | (51– | 24 | 45 | 53 | 55 | 96 | 70 | 62 | 59 | 106 | 148 | 153 | 168 | 224 | 180 | 151 | 198 |
| Moderate (1 200) | 01– | 82 | 101 | 100 | 111 | 124 | 110 | 88 | 138 | | | | | | | | |
| Poor (201-3 | 00) | 99 | 92 | 89 | 75 | 39 | 60 | 106 | 57 | | | | | | | | |
| Very Poor (3 400) | 301– | 56 | 39 | 31 | 29 | 15 | 33 | 21 | 21 | 162 | 131 | 126 | 111 | 56 | 99 | 128 | 81 |
| Severe (>401 | 1) | 7 | 0 | 6 | 7 | 2 | 6 | 1 | 3 | | | | | | | | |
| | | | | | | | | | 2 | | | | | | | | |





| Daily Average of Particulates in Delhi | | | | | | |
|--|---|--------------------------------------|----------------|-----------------------|--|--|
| | Date \downarrow / parameter \rightarrow | PM _{2.5} (µg/m ² | ³) | $PM_{10} (\mu g/m^3)$ | | |
| | 05- October -2023 | 91 | | 234 | | |
| Hotspots for | r Today: | | | *Details given below | | |
| Delhi | Shadipur, Mundka, NSIT Dwarka, Wazirpur, Jahangirpuri | Ghaziabad | Loni, | Vasundhara | | |
| Faridabad | Sector 11 | Greater Noida | Knowl | edge Park -V | | |
| Gurugram | Sector-51 | Noida | Sector | – 125, Sector – 116 | | |

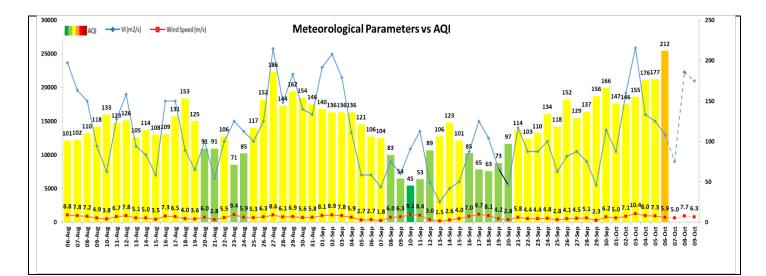
• Wind Forecast for Delhi:

| | | nd speed Face) in km/h | Wind speed (at 900 m) in km/h | Win | d Direction | | | | | |
|--------------|-----------------------|-------------------------------------|-----------------------------------|------------|-----------------------------|--|--|--|--|--|
| | As per IMD (range) | As per windy.com (at 16:00 hrs.) | As per windy.com (at 16:00hrs) | As per IMD | As per windy.com at 900m | | | | | |
| Oct 07, 2023 | 06-12 | 05 | 18 | WNW | W | | | | | |
| Oct 08, 2023 | 10-15 | 07 | 22 | W | W | | | | | |
| Oct 09, 2023 | 08-12 | 07 | 21 | W | W | | | | | |

• IMD Alert for Tomorrow (07.10.2023):

The air quality is likely to be in the Poor category from 06.10.2023 to 08.10.2023. The predominant surface wind is likely to be coming from West-Northwest directions in Delhi with wind speed 06-12 kmph, clear sky and mist in the morning on 07.10.2023. Ventilation index is likely to be 9000 m²/s.

| Active Fire Events (AFEs): | | | | | | | | | | |
|----------------------------|-----------------|--------------|-----------------|--------------|--|--|--|--|--|--|
| | Har | Haryana | | | | | | | | |
| Date | Nos. on the day | Total since | Nos. on the day | Total since | | | | | | |
| | | September 15 | | September 15 | | | | | | |
| 05.10.2023 | 98 | 754 | 24 | 190 | | | | | | |
| 05.10.2022 | 130 | 545 | 24 | 48 | | | | | | |



| Hotspots for Today | | | | | | | | | |
|--|---|--------------|----------------|------------------------|--|--|--|--|--|
| City | Station Name | AQI value | Air Quality | Prominent Pollutant | | | | | |
| | Shadipur, Delhi - CPCB | 324 | Very Poor | PM _{2.5} | | | | | |
| | Mundka, Delhi - DPCC | 299 | Poor | PM_{10} | | | | | |
| Delhi | NSIT Dwarka, Delhi - CPCB | 272 | Poor | PM _{2.5} | | | | | |
| | Wazirpur, Delhi - DPCC | 264 | Poor | PM_{10} | | | | | |
| | Jahangirpuri, Delhi - DPCC | 256 | Poor | PM _{2.5} | | | | | |
| Faridabad | Sector 11, Faridabad - HSPCB | 298 | Poor | PM _{2.5} | | | | | |
| Gurugram | Sector-51, Gurugram - HSPCB | 343 | Very Poor | PM _{2.5} | | | | | |
| Ghaziabad | Loni, Ghaziabad - UPPCB | 297 | Poor | PM ₁₀ | | | | | |
| Gliaziabau | Vasundhara, Ghaziabad - UPPCB | 232 | Poor | PM10 | | | | | |
| Greater Noida | Knowledge Park - V, Greater Noida - UPPCB | 256 | Poor | PM_{10} | | | | | |
| Noida | Sector - 125, Noida - UPPCB | 234 | Poor | PM_{10} | | | | | |
| INOICIA | Sector-116, Noida - UPPCB | 220 | Poor | PM _{2.5} | | | | | |