

Central Pollution Control Board

Air Quality Status for Delhi & NCR Dated – January 04, 2025



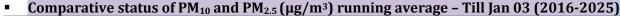
Current Air Quality Status:

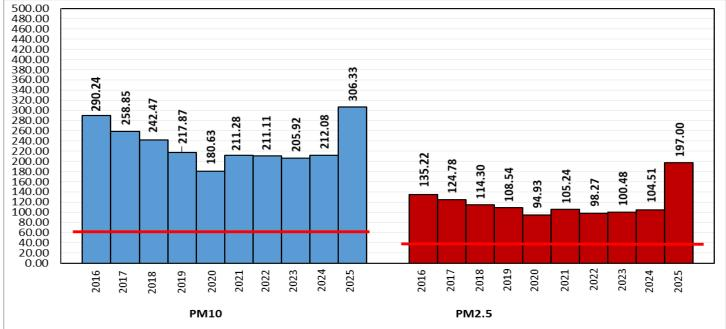
Air Quality Index (AQI) (Average of past 24 hours at 4 PM) in comparison with last two years

	2025		2024			2023			
	Air Quality	AQI Value	Prominent Pollutant	Air Quality	AQI Value	Prominent Pollutant	Air Quality	AQI Value	Prominent Pollutant
Delhi	Very Poor	378	PM2.5	Very Poor	377↑	PM2.5	Very Poor	343 ↓	PM2.5
Faridabad	Poor	284	PM2.5, PM10	Very Poor	311↓	PM2.5, PM10	Very Poor	350 ↓	PM10
Ghaziabad	Very Poor	310	PM2.5	Very Poor	3381	PM2.5	Very Poor	319 ↓	PM2.5
Greater Noida	Poor	285↓	PM2.5	Very Poor	358↑	PM2.5	Very Poor	364 🕇	PM2.5
Gurugram	Poor	280↓	PM2.5	Poor	266↓	PM2.5	Very Poor	322 ↓	PM2.5
Noida	Very Poor	3651	PM2.5	Very Poor	351↑	PM2.5	Very Poor	304 ↓	PM2.5

^{*}Data available for 34(2025), 38(2024), 38(2023) stations in Delhi today. $^{\#}\uparrow, \downarrow$ arrows indicate a decrease/increase as compared to the value on the previous day.

Comparative status of AQI - Delhi from 01 January to 04 Jan 2016-2025 Year Category No. of days Good (0-50) Satisfactory (51-100) Moderate (101-200) Poor (201-300) Very Poor (301-) **Severe (>401)**





^{*}Red line shows the annual average concentration standards for PM₁₀ and PM_{2.5}.

■ Daily Average of Particulates in Delhi (24 hourly average value; from 06:00am of 03.01.25 to 06:00 am						
of 04.01.25)						
Date ↓ / parameter →	$PM_{2.5} (\mu g/m^3)$	$PM_{10} \left(\mu g/m^3\right)$				
03-Jan-2025	254↑	387↑				

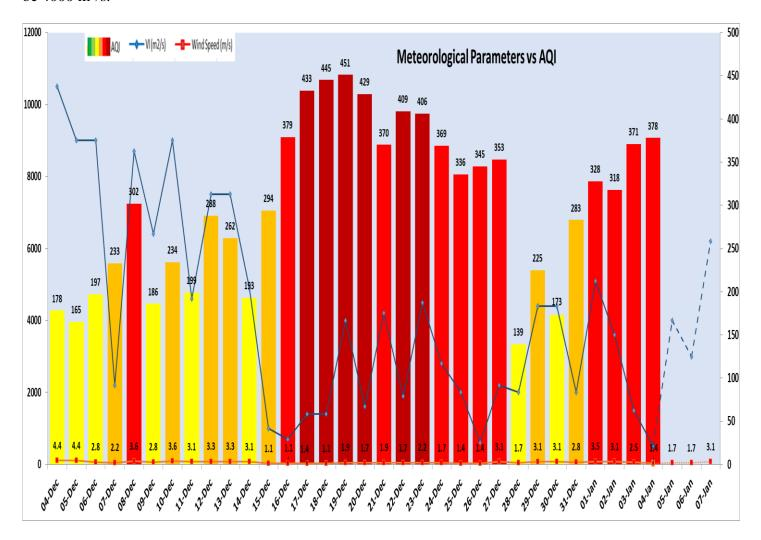
■ Hotspots for Today: *Details given below				
Delhi	Anand Vihar, Patparganj, Okhla Phase-2, Nehru Nagar, Sirifort	Ghaziabad	Indirapuram, Vasundhara	
Faridabad	New Industrial Town, Sector 11	Greater Noida	Knowledge Park - V	
Gurugram	NISE Gwal Pahari	Noida	Sector – 62	

■ Forecast by IITM(Delhi):					
	Jan 05, 2025	Jan 06, 2025	Jan 07, 2025		
AQI Category	Very Poor	Very Poor	Poor		

• Wind Forecast for Delhi:						
		nd speed ace) in km/h	Wind speed (at 900 m) in km/h	Wind Direction		
	As per IMD (range)	As per windy.com (at 16:00 hrs.)	As per windy.com (at 16:00hrs)	As per IMD	As per windy.com at 900m	
Jan 05, 2025	04-08	07	15	SE	S	
Jan 06, 2025	04-08	05	26	NW	NW	
Jan 07, 2025	10-12	11	42	NW	NW	

■ IMD Alert for Tomorrow (05.01.2025):

The air quality is likely to be in Very Poor category from 05.01.2025 to 06.01.2025. The predominant surface wind is likely to be from the southeast direction with a speed of less than 04 kmph during morning hours. Smog/moderate fog in most of the places and dense fog in few places is likely in the morning. The wind speed will gradually increase becoming 08-10 kmph from the southeast direction during the afternoon. It will decrease thereafter becoming less than 06 kmph from the southeast direction during evening and night. Smog/shallow to moderate fog is likely in the evening/night and partly cloudy sky on 05.01.2025. Ventilation index is likely to be $4000 \text{ m}^2/\text{s}$.



Delhi Temperature in (°C)*					
Date	Minimum	Maximum			
01-01-2025	7.4	17.7			
02-01-2025	7.6	15.0			
03-01-2025	7.0	16.2			
04-01-2025	7.8	21.2			

^{*} Source – IMD (08:30 hrs.)

*Hotspots fe	or Today			
City	Station Name	AQI value	Air Quality	Prominent Pollutant
	Anand Vihar, Delhi - DPCC	463	Severe	PM _{2.5}
	Patparganj, Delhi - DPCC	456	Severe	$PM_{2.5}$
Delhi	Okhla Phase-2, Delhi - DPCC	443	Severe	PM _{2.5}
	Nehru Nagar, Delhi - DPCC	442	Severe	PM _{2.5}
	Sirifort, Delhi - CPCB	434	Severe	$PM_{2.5}$
F14-1-4	New Industrial Town, Faridabad - HSPCB	310	Very Poor	PM_{10}
Faridabad	Sector 11, Faridabad - HSPCB	286	Poor	PM _{2.5}
Gurugram	NISE Gwal Pahari, Gurugram - IMD	357	Very Poor	PM _{2.5}
Chariahad	Indirapuram, Ghaziabad - UPPCB	395	Very Poor	$PM_{2.5}$
Ghaziabad	Vasundhara, Ghaziabad - UPPCB	363	Very Poor	PM _{2.5}
Greater Noida	Knowledge Park - V, Greater Noida - UPPCB	315	Very Poor	PM _{2.5}
Noida	Sector - 62, Noida - IMD	426	Severe	PM _{2.5}