

Central Pollution Control Board

Air Quality Status for Delhi & NCR Dated – November 02, 2023

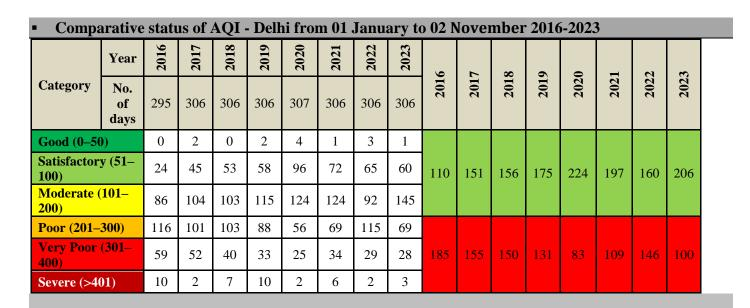


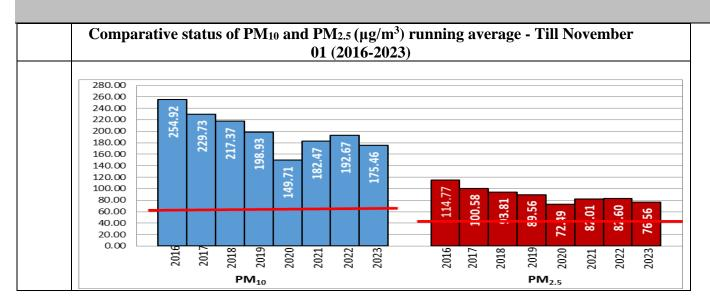
Current Air Quality Status:

Air Quality Index (AQI) (Average of past 24 hours at 4 PM) in comparison with last two years

	2023			2022			2021(Covid- Year)		
	Air Quality	AQI Value	Prominent Pollutant	Air Quality	AQI Value	Prominent Pollutant	Air Quality	AQI Value	Prominent Pollutant
Delhi	Very Poor	392 🕇	PM _{2.5}	Very Poor	376↓	PM ₁₀ , PM _{2.5}	Very Poor	303	$PM_{10}, PM_{2.5}$
Faridabad	Very Poor	368 🕇	PM _{2.5}	Very Poor	346↓	PM ₁₀ , PM _{2.5}	Very Poor	306	PM ₁₀ , PM _{2.5}
Ghaziabad	Poor	286 🕇	PM _{2.5}	Very Poor	332↓	PM _{2.5}	Very Poor	334	PM _{2.5}
Greater Noida	Severe	402 🕇	PM_{10}	Very Poor	336↓	PM_{10}	Poor	276	$PM_{10}, PM_{2.5}$
Gurugram	Poor	297 🕇	PM _{2.5}	Very Poor	310	PM _{2.5}	Poor	287↑	$PM_{10}, PM_{2.5}$
Noida	Very Poor	351 🕇	PM _{2.5}	Very Poor	339↓	PM ₁₀ , PM _{2.5}	Very Poor	303	$PM_{2.5}$

^{*}Data available for 34(2023), 34(2022), $\overline{38(2021)}$ stations in Delhi today. # \uparrow , \downarrow arrows indicate a decrease/increase as compared to the value on the previous day.





Daily Average of Particulates in Delhi						
Date ↓ / parameter →	$PM_{2.5} (\mu g/m^3)$	$PM_{10} (\mu g/m^3)$				
01- November -2023	187	352				

Hotspots for	Today:		*Details given below		
Delhi	Mundka, Anand Vihar, Bawana, Punjabi Bagh, Rohini	Ghaziabad	Vasundhara, Sanjay Nagar, Indirapuram		
Faridabad	Sector- 11, Sector- 16A	Greater Noida	Knowledge Park III		
Gurugram	NISE Gwal Pahari, Vikas Sadan,	Noida	Sector – 62		

•	■ Forecast by IITM (Delhi):								
		Nov 03, 2023	}	Nov 0	4, 2023	Nov 05, 2023			
		Concentration	AQI Category	Concentration	AQI Category	Concentration	AQI Category		
	PM ₁₀	370-380	Very Poor	357-367	Very Poor	375-385	Very Poor		
	PM _{2.5}	194-207	Very Poor	181-194	Very Poor	207-220	Very Poor		

Wind Forecast for Delhi:

		nd speed Face) in km/h	Wind speed (at 900 m) in km/h	Wii	nd Direction
	_	As per windy.com (at 16:00 hrs.)	As per windy.com (at 16:00hrs)	As per IMD	As per windy.com at 900m
Nov 03, 2023	(range) 04-10	08	20	E/N	NW
Nov 04, 2023	06-08	06	12	SE/NE	W
Nov 05, 2023	06-08	08	16	SE/NW	NW

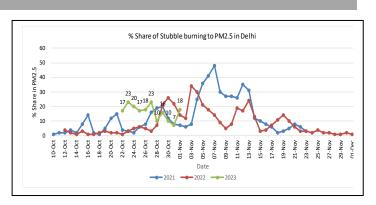
■ IMD Alert for Tomorrow (03.11.2023):

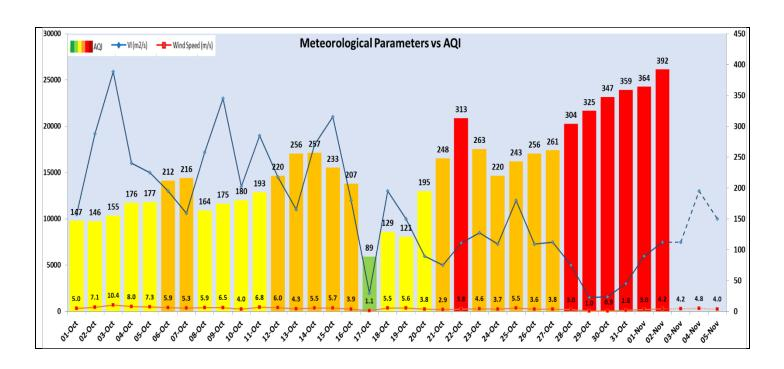
The air quality is likely to be in Very Poor category from 03.11.2023 to 05.11.2023. The predominant surface wind is likely to be coming from East/North directions in Delhi with wind speed 04-10 kmph, mainly clear sky and mist/shallow fog in the morning on 03.11.2023. Ventilation index is likely to be $16000 \text{ m}^2/\text{s}$.

Active Fire Events (AFEs):

	F	Punjab	Haryana		
	Nos.	Total	Nos.	Total	
Date	on	since	on	since	
	the	the September		September	
	day	15	day	15	
01.11.2023	1921	9594	99	1296	
01.11.2022	1842	17846	88	2083	
01.11.2021	1796	15065	124	3038	

^{*} As per IITM, the impact of stubble burning is ~18 %.





 Hotspots for Today 							
City	Station Name		Air Quality	Prominent Pollutant			
	Mundka, Delhi - DPCC	453	Severe	PM _{2.5}			
	Anand Vihar, Delhi - DPCC	449	Severe	PM_{10}			
Delhi	Bawana, Delhi - DPCC	445	Severe	$PM_{2.5}$			
	Punjabi Bagh, Delhi - DPCC	445	Severe	$PM_{2.5}$			
	Rohini, Delhi - DPCC	441	Severe	PM_{10}			
Faridabad	Sector 11, Faridabad - HSPCB	408	Severe	PM _{2.5}			
Fandabad	Sector- 16A, Faridabad - HSPCB	381	Very Poor	$PM_{2.5}$			
Gumaram	NISE Gwal Pahari, Gurugram - IMD	360	Very Poor	PM _{2.5}			
Gurugram	Vikas Sadan, Gurugram - HSPCB	301	Very Poor	PM _{2.5}			
	Vasundhara, Ghaziabad - UPPCB	301	Very Poor	$PM_{2.5}$			
Ghaziabad	Sanjay Nagar, Ghaziabad - UPPCB	300	Poor	$PM_{2.5}$			
	Indirapuram, Ghaziabad - UPPCB	291	Poor	PM_{10}			
Greater Noida	Knowledge Park - III, Greater Noida - UPPCB	418	Severe	PM_{10}			
Noida	Sector - 62, Noida - IMD	398	Very Poor	PM _{2.5}			